

GENERIC ENVIRONMENTAL MANAGEMENT PROGRAMME (EMPR) FOR THE DEVELOPMENT AND EXPANSION OF SUBSTATION INFRASTRUCTURE FOR THE TRANSMISSION AND DISTRIBUTION OF ELECTRICITY

# PROPOSED SOUTRIVIER SOUTH WIND ENERGY FACILITY (WEF), UBUNTU LOCAL MUNICIPALITY, NORTHERN CAPE PROVINCE


(DFFE REFERENCE NUMBER: 14/12/16/3/3/2/2189)

**CONSTRUCTION OF ONSITE SUBSTATIONS** 

**JANUARY 2023** 

# **APPENDIX 2**

# GENERIC ENVIRONMENTAL MANAGEMENT PROGRAMME (EMPr) FOR THE DEVELOPMENT AND EXPANSION OF SUBSTATION INFRASTRUCTURE FOR THE TRANSMISSION AND DISTRIBUTION OF ELECTRICITY





# **TABLE OF CONTENTS**

INTR	ODUCT	ON	1
1.	Вас	kground	1
2.	Pur	pose	1
3.	Obj	ective	1
4.	Sco	pe	1
5.	Stru	octure of this document	2
6.	Con	npletion of part B: section 1: the pre-approved generic EMPr template	4
7.	Am	endments of the impact management outcomes and impact management actions	4
8. de		uments to be submitted as part of part B: section 2 site specific information and on	4
(a	) A	mendments to Part B: Section 2 – site specific information and declaration	5
PART	Г A – GE	NERAL INFORMATION	6
1.	DEF	INITIONS	6
2.	ACR	ONYMS and ABBREVIATIONS	7
3. IN		ES AND RESPONSIBILITIES FOR ENVIRONMENTAL MANAGEMENT PROGRAMME (EMP	•
4.	ENV	IRONMENTAL DOCUMENTATION REPORTING AND COMPLIANCE	13
	4.1	Document control/Filing system	13
	4.2	Documentation to be available	13
	4.3	Weekly Environmental Checklist	13
	4.4	Environmental site meetings	13
	4.5	Required Method Statements	14
	4.6	Environmental Incident Log (Diary)	14
	4.7	Non-compliance	15
	4.8	Corrective action records	16
	4.9	Photographic record	16
	4.10	Complaints register	16
	4.11	Claims for damages	17
	4.12	Interactions with affected parties	17
	4.13	Environmental audits	17
	4.14	Final environmental audits	18
PART	ΓB: SEC	TION 1: Pre-approved generic EMPr template	19
5.	IMP	ACT MANAGEMENT OUTCOMES AND IMPACT MANAGEMENT ACTIONS	19

5.1	Environmental awareness training	20
5.2	Site Establishment development	21
5.3	Access restricted areas	22
5.4	Access roads	22
5.5	Fencing and Gate installation	23
5.6	Water Supply Management	24
5.7	Storm and wastewater management	25
5.8	Solid and hazardous waste management	25
5.9	Protection of watercourses and estuaries	26
5.10	Vegetation clearing	27
5.11	Protection of fauna	28
5.12	Protection of heritage resources	29
5.13	Safety of the public	30
5.14	Sanitation	30
5.15	Prevention of disease	31
5.16	Emergency procedures	31
5.17	Hazardous substances	32
5.18	Workshop, equipment maintenance and storage	34
5.19	Batching plants	34
5.20	Dust emissions	35
5.21	Blasting	36
5.22	Noise	37
5.23	Fire prevention	37
5.24	Stockpiling and stockpile areas	38
5.25	Civil works	39
5.26	Excavation of foundation, cable trenching and drainage systems	39
5.27	Installation of foundations, cable trenching and drainage systems	40
5.28	Installation of equipment (circuit breakers, current Transformers, Isolators, Inst	ulators,
surge	e arresters, voltage transformers, earth switches)	40
5.30	Cabling and Stringing	41
5.31	Testing and Commissioning (all equipment testing, earthing system, system	40
_	ration)	
5.32	Socio-economic	
5.33	Temporary closure of site	43

	5.34	Dismantling of old equipment	44
	5.35	Landscaping and rehabilitation	44
6	ACC	ESS TO THE GENERIC EMPr	46
PAR	T B: SECT	TON 2	47
7	SITE	SPECIFIC INFORMATION AND DECLARATION	47
	7.1	Sub-section 1: contact details and description of the project	47
	7.2	Sub-section 2: Development footprint site map	50
	7.3	Sub-section 3: Declaration	52
	7.4	Sub-section 4: amendments to site specific information (Part B; section 2)	52
PAR	тс		53
8	SITE	SPECIFIC ENVIRONMENTAL ATTRIBUTES	53
APP	ENDIX 1:	METHOD STATEMENTS	54
APP	ENDIX 2:	CURRICULUM VITAE OF THE EAP AND ENVIRONMENTAL TEAM	55
APP	ENDIX 3:	NATIONAL SCREENING TOOL REPORT A3 SENSITIVITY MAPS	69
		LIST OF FIGURES	
Tab	le 1: Gu	de to roles and responsibilities for implementation of an EMPr	8
Figu	ıre 1: La	yout Map of the Proposed Soutrivier South WEF Development	49
Figu	ıre 2: Lo	cality Map of the Proposed Soutrivier South WEF development	50
Plea	ase see /	Appendix 3 for the National Screening Tool Report Maps of the proposed WE	F51
		LIST OF TABLES	
Tab	le 1: Gu	de to roles and responsibilities for implementation of an EMPr	8
Tah	e 2. Deta	uils of Soutrivier South WEE Properties	50

#### **INTRODUCTION**

#### 1. Background

The National Environmental Management Act, 1998 (Act No. 107 of 1998) (NEMA) requires that an environmental management programme (EMPr) be submitted where an environmental impact assessment (EIA) has been identified as the environmental instrument to be utilised as the basis for a decision on an application for environmental authorisation (EA). The content of an EMPr must either contain the information set out in Appendix 4 of the Environmental Impact Assessment Regulations, 2014, as amended (EIA Regulations) or must be a generic EMPr relevant to an application as identified and gazetted by the Minister in a government notice. Once the Minister has identified, through a government notice that a generic EMPr is relevant to an application for EA, that generic EMPr must be applied by all parties involved in the EA process, including but not limited to the applicant and the competent authority (CA).

#### 2. Purpose

This document constitutes a generic EMPr relevant to applications for the development or expansion of substation infrastructure for the transmission and distribution of electricity, and all listed and specified activities necessary for the realisation of such infrastructure.

#### 3. Objective

The objective of this generic EMPr is to prescribe and pre-approve generally accepted impact management outcomes and impact management actions, which can commonly and repeatedly be used for the avoidance, management and mitigation of impacts and risks associated with the development or expansion of substation infrastructure for the transmission and distribution of electricity. The use of a generic EMPr is intended to reduce the need to prepare and review individual EMPrs for applications of a similar nature.

#### 4. Scope

The scope of this generic EMPr applies to the development or expansion of substation infrastructure for the transmission and distribution of electricity requiring EA in terms of NEMA. This generic EMPr applies to activities requiring EA, mainly activity 11 and 47 of the Environmental Impact Assessment Regulations Listing Notice 1 of 2014, as amended, and activity 9 of the Environmental Impact Assessment Regulations Listing Notice 2 of 2014, as amended, and all associated listed or specified activities necessary for the realization of such infrastructure.

# 5. Structure of this document

This document is structured in three parts with an Appendix as indicated in the table below:

Part	Section	Heading	Content				
A		Provides general guidance and information and is <b>not legally</b> binding	Definitions, acronyms, roles & responsibilities and documentation and reporting.				
В	1	Pre-approved generic EMPr template	Contains generally accepted impact management outcomes and impact management actions required for the avoidance, management and mitigation of impacts and risks associated with the development or expansion of substation infrastructure for the transmission and distribution of electricity, which are presented in the form of a template that has been pre-approved.  The template in this section is to be completed by the contractor, with each completed page signed and dated by the holder of the EA prior to commencement of the				
			activity.  Where an impact management outcome is not relevant, the words "not applicable" can be inserted in the template under the "responsible persons" column.  Once completed and signed, the template represents the EMPr for the activity approved by the CA and is legally binding. The template is not required to be submitted to the CA as once the generic EMPr is gazetted for implementation, it has been approved by the CA.				
			To allow interested and affected parties access to the pre-approved EMPr template for consideration through the decision-making process, the EAP on behalf of the applicant /proponent must make the hard copy of this EMPr available at a public location and where the applicant has a website, the EMPr should also be made available on such publicly accessible website.				
	2	Site specific information	Contains preliminary infrastructure layout and a declaration that the applicant/holder of the EA will comply with the pre-approved generic EMPr template contained in <u>Part B: Section 1</u> , and understands that the impact management outcomes and impact management actions are <u>legally binding</u> . The preliminary infrastructure layout must be finalized to inform the final EMPr that is to be submitted with the basic assessment report (BAR) or environmental impact				

Part	Section	Heading	Content				
			assessment report (EIAR), ensuring that all impact management outcomes and impact management actions have been either pre-approved or approved in terms of Part C.  This section <b>must be</b> submitted to the CA together with the final BAR or EIAR. The information submitted to the CA will be considered to be incomplete should a signed copy of Part B: section 2 not be submitted. Once approved, this Section forms part of the EMPr for the development and is legally binding.				
С		Site specific sensitivities/ attributes	If any specific environmental sensitivities/ attributes are present on the site which require site specific impact management outcomes and impact management actions, not included in the pre-approved generic EMPr, to manage impacts, these specific impact management outcomes and impact management actions must be included in this section. These specific environmental attributes must be referenced spatially and impact management outcomes and impact management actions must be provided. These specific impact management outcomes and impact management actions must be presented in the format of the preapproved EMPr template (Part B: section 1)				
			This section will not be required should the site contain no specific environmental sensitivities or attributes. However, if <a href="Part C">Part C</a> is applicable to the site, it is required to be submitted together with the BAR or EIAR, for consideration of, and decision on, the application for EA. The information in this section must be prepared by an EAP and must contain his/her name and expertise including a curriculum vitae. Once approved, Part C forms part of the EMPr for the site and is legally binding.  This section applies only to additional impact management outcomes and impact management actions that are necessary for the avoidance, management and mitigation of impacts and risks associated with the specific development or expansion and which are not already included in <a href="Part B">Part B</a> : section 1.				
Apper	ndix 1	1	Contains the method statements to be prepared prior to commencement of the activity. The method statements are <b>not required</b> to be submitted to the competent authority.				

#### 6. Completion of part B: section 1: the pre-approved generic EMPr template

The template is to be completed prior to commencement of the activity, by providing the following information for each environmental impact management action:

- For implementation
  - a 'responsible person',
  - a method for implementation,
  - a timeframe for implementation
- For monitoring
  - a responsible person
  - frequency
  - evidence of compliance.

The completed template must be signed and dated by the holder of the EA prior to commencement of the activity. The method statements prepared and agreed to by the holder of the EA must be appended to the template as <u>Appendix 1</u>. Each method statement must be signed and dated on each page by the holder of the EA. This template once signed and dated is legally binding. The holder of the EA will remain responsible for its implementation.

#### 7. Amendments of the impact management outcomes and impact management actions

Once the activity has commenced, a holder of an EA may make amendments to the impact management outcomes and impact management actions in the following manner:

- Amendment of the impact management outcomes: in line with the process contemplated in Regulation 37 of the EIA Regulations; and
- Amendment of the impact management actions: in line with the process contemplated in Regulation 36 of the EIA Regulations.

#### 8. Documents to be submitted as part of part B: section 2 site specific information and declaration

<u>Part B: Section 2</u> has three distinct sub-sections. The first and third sub-sections are in a template format. Sub-section two requires a map to be produced.

<u>Sub-section 1</u> contains the project name, the applicant's name and contact details, the site information, which includes coordinates of the property or farm in which the proposed substation infrastructure is proposed as well as the 21-digit Surveyor General code of each cadastral land parcel and, where available, the farm name.

<u>Sub-section 2</u> is to be prepared by an EAP and must contain his/her name and expertise including a curriculum vitae. This sub-section must include a map of the site sensitivity overlaid with the preliminary infrastructure layout using the national web based environmental screening tool, when available for compulsory use at: <a href="https://screening.environment.gov.za/screeningtool">https://screening.environment.gov.za/screeningtool</a>. The sensitivity map shall identify the nature of each sensitive feature e.g. threatened plant species, archaeological site, etc. Sensitivity maps shall identify features both within the planned working area and any known sensitive features and within 50 m from the development footprint.

<u>Sub-section 3</u> is the declaration that the applicant (s)/proponent (s) or holder of the EA in the case of a change of ownership must complete which confirms that the applicant/EA holder will comply with the pre-approved

'generic EMPr' template in <u>Section 1</u> and understands that the impact management outcomes and impact management actions are legally binding.

# (a) Amendments to Part B: Section 2 – site specific information and declaration

Should the EA be transferred, <u>Part B: Section 2</u> must be completed by the new applicant/proponent and submitted with the application for an amendment of the EA in terms of regulations 29 or 31 of the EIA Regulations, whichever applies. The information submitted as part of such an application for an amendment to an EA will be considered to be incomplete should a signed copy of <u>Part B: Section 2</u> not be submitted. Once approved, <u>Part B: Section 2</u> forms part of the EMPr for the development and the EMPr becomes legally binding to the new EA holder.

#### **PART A – GENERAL INFORMATION**

#### 1. **DEFINITIONS**

In this EMPr any word or expression to which a meaning has been assigned in the NEMA or EIA Regulations has that meaning, and unless the context requires otherwise –

"clearing" means the clearing and removal of vegetation, whether partially or in whole, including trees and shrubs, as specified;

"construction camp" is the area designated for key construction infrastructure and services, including but not limited to offices, overnight vehicle parking areas, stores, the workshop, stockpile and lay down areas, hazardous storage areas (including fuels), the batching plant (if one is located at the construction camp), designated access routes, equipment cleaning areas and the placement of staff accommodation, cooking and ablution facilities, waste and wastewater management;

"contractor" - The Contractor has overall responsibility for ensuring that all work, activities, and actions linked to the delivery of the contract, are in line with the Environmental Management Programme and that Method Statements are implemented as described.

"hazardous substance" is a substance governed by the Hazardous Substances Act, 1973 (Act No. 15 of 1973) as well as the Hazardous Chemical and Substances Regulations, 1995;

"method statement" means a written submission by the Contractor to the Project Manager in response to this EMPr or a request by the Project Manager and ECO. The method statement must set out the equipment, materials, labour and method(s) the Contractor proposes using to carry out an activity identified by the Project Manager when requesting the Method Statement. This must be done in such detail that the Project Manager and ECO is able to assess whether the Contractor's proposal is in accordance with this specification and/or will produce results in accordance with this specification;

The method statement must cover as a minimum applicable details with regard to:

- (i) Construction procedures;
- (ii) Plant, materials and equipment to be used;
- (iii) Transporting the equipment to and from site;
- (iv) How the plant/ material/ equipment will be moved while on site;
- (v) How and where the plant/ material/ equipment will be stored;
- (vi) The containment (or action to be taken if containment is not possible) of leaks or spills of any liquid or material that may occur;
- (vii) Timing and location of activities;
- (viii) Compliance/ non-compliance; and
- (ix) Any other information deemed necessary by the Project Manager.

<sup>&</sup>quot;slope" means the inclination of a surface expressed as one unit of rise or fall for so many horizontal units;

"solid waste" means all solid waste, including construction debris, hazardous waste, excess cement/ concrete, wrapping materials, timber, cans, drums, wire, nails, food and domestic waste (e.g. plastic packets and wrappers);

"spoil" means excavated material which is unsuitable for use as material in the construction works or is material which is surplus to the requirements of the construction works;

"topsoil" means a varying depth (up to 300 mm) of the soil profile irrespective of the fertility, appearance, structure, agricultural potential, fertility and composition of the soil;

"works" means the works to be executed in terms of the Contract

# 2. ACRONYMS and ABBREVIATIONS

CA	Competent Authority
cEO	Contractors Environmental Officer
dEO	Developer Environmental Officer
DPM	Developer Project Manager
DSS	Developer Site Supervisor
EAR	Environmental Audit Report
ECA	Environmental Conservation Act No. 73 of 1989
ECO	Environmental Control Officer
EA	Environmental Authorisation
EIA	Environmental Impact Assessment
ERAP	Emergency Response Action Plan
EMPr	Environmental Management Programme Report
EAP	Environmental Assessment Practitioner
FPA	Fire Protection Agency
HCS	Hazardous chemical Substance
NEMA	National Environmental Management Act, 1998 (Act No. 107 of 1998)
NEMBA	National Environmental Management: Biodiversity Act ,2004 (Act No. 10 of 2004)
NEMWA	National Environmental Management: Waste Act, 2008 (Act No. 59 of 2008)
MSDS	Material Safety Data Sheet
RI&AP's	Registered Interested and affected parties

#### 3. ROLES AND RESPONSIBILITIES FOR ENVIRONMENTAL MANAGEMENT PROGRAMME (EMPr) IMPLEMENTATION

The effective implementation of this generic EMPr is dependent on established and clear roles, responsibilities and reporting lines within an institutional framework. This section of the EMPr gives guidance to the various environmental roles and reporting lines, however, project specific requirements will ultimately determine the need for the appointment of specific person(s) to undertake specific roles and or responsibilities. As such, it must be noted that in the event that no specific person, for example, an environmental control officer (ECO) is appointed, the holder of the EA remains responsible for ensuring that the duties indicated in this document for action by the ECO are undertaken.

Table 1: Guide to roles and responsibilities for implementation of an EMPr

Responsible Person(s)	Role and Responsibilities		
Developer's Project Manager	Role Role		
(DPM)	The Project Developer is accountable for ensuring compliance with the EMPr and any conditions of approval from the competer authority (CA). Where required, an environmental control officer (ECO) must be contracted by the Project Developer to objective monitor the implementation of the EMPr according to relevant environmental legislation, and the conditions of the environment authorisation (EA). The Project Developer is further responsible for providing and giving mandate to enable the ECO to perfor responsibilities, and he must ensure that the ECO is integrated as part of the project team while remaining independent.		
	<u>Responsibilities</u>		
	- Be fully conversant with the conditions of the EA;		
	- Ensure that all stipulations within the EMPr are communicated and adhered to by the Developer and its Contractor(s);		
	<ul> <li>Issuing of site instructions to the Contractor for corrective actions required;</li> </ul>		
	- Monitor the implementation of the EMPr throughout the project by means of site inspections and meetings. Overall management of the project and EMPr implementation; and		
	- Ensure that periodic environmental performance audits are undertaken on the project implementation.		
Developer Site Supervisor (DSS)	Role Role		
	The DSS reports directly to the DPM, oversees site works, liaises with the contractor(s) and the ECO. The DSS is responsible for the		
	day to day implementation of the EMPr and for ensuring the compliance of all contractors with the conditions and requirements stipulated in the EMPr.		
	<u>Responsibilities</u>		

Responsible Person(s)	Role and Responsibilities				
	- Ensure that all contractors identify a contractor's Environmental Officer (cEO);				
	- Must be fully conversant with the conditions of the EA. Oversees site works, liaison with Contractor, DPM and ECO;				
	<ul> <li>Must ensure that all landowners have the relevant contact details of the site staff, ECO and cEO;</li> </ul>				
	<ul> <li>Issuing of site instructions to the Contractor for corrective actions required;</li> </ul>				
	- Will issue all non-compliances to contractors; and				
	- Ratify the Monthly Environmental Report.				
Environmental Control Officer	Role				
(ECO)	The ECO should have appropriate training and experience in the implementation of environmental management specifications. The primary role of the ECO is to act as an independent quality controller and monitoring agent regarding all environmental concerns and associated environmental impacts. In this respect, the ECO is to conduct periodic site inspections, attend regular site meetings, pre-empt problems and suggest mitigation and be available to advise on incidental issues that arise. The ECO is also required to conduct compliance audits, verifying the monitoring reports submitted by the cEO. The ECO provides feedback to the DSS and Project Manager regarding all environmental matters. The Contractor, cEO and dEO are answerable to the Environmental Control Officer for non-compliance with the Performance Specifications as set out in the EA and EMPr.				
	The ECO provides feedback to the DSS and Project Manager, who in turn reports back to the Contractor and potential and Registered Interested &Affected Parties' (RI&AP's), as required. Issues of non-compliance raised by the ECO must be taken up by the Project Manager, and resolved with the Contractor as per the conditions of his contract. Decisions regarding environmental procedures, specifications and requirements which have a cost implication (i.e. those that are deemed to be a variation, not allowed for in the Performance Specification) must be endorsed by the Project Manager. The ECO must also, as specified by the EA, report to the relevant CA as and when required.				
	Responsibilities The responsibilities of the ECO will include the following:				
	- Be aware of the findings and conclusions of all EA related to the development;				
	- Be familiar with the recommendations and mitigation measures of this EMPr;				
	- Be conversant with relevant environmental legislation, policies and procedures, and ensure compliance with them;				
	<ul> <li>Undertake regular and comprehensive site inspections / audits of the construction site according to the generic EMPr and applicable licenses in order to monitor compliance as required;</li> </ul>				

Responsible Person(s)	Role and Responsibilities
	<ul> <li>Educate the construction team about the management measures contained in the EMPr and environmental licenses;</li> <li>Compilation and administration of an environmental monitoring plan to ensure that the environmental management measures are implemented and are effective;</li> <li>Monitoring the performance of the Contractors and ensuring compliance with the EMPr and associated Method Statements;</li> <li>In consultation with the Developer Site Supervisor order the removal of person(s) and/or equipment which are in contravention of the specifications of the EMPr and/or environmental licenses;</li> <li>Liaison between the DPM, Contractors, authorities and other lead stakeholders on all environmental concerns;</li> <li>Compile a regular environmental audit report highlighting any non-compliance issues as well as satisfactory or exceptional compliance with the EMPr;</li> <li>Validating the regular site inspection reports, which are to be prepared by the contractor Environmental Officer (cEO);</li> <li>Checking the cEO's record of environmental incidents (spills, impacts, legal transgressions etc.) as well as corrective and preventive actions taken;</li> <li>Checking the cEO's public complaints register in which all complaints are recorded, as well as action taken;</li> <li>Assisting in the resolution of conflicts;</li> <li>Facilitate training for all personnel on the site – this may range from carrying out the training, to reviewing the training programmes of the Contractor;</li> <li>In case of non-compliances, the ECO must first communicate this to the Senior Site Supervisor, who has the power to ensure this matter is addressed. Should no action or insufficient action be taken, the ECO may report this matter to the authorities as non-compliance;</li> <li>Maintenance, update and review of the EMPr;</li> <li>Communication of all modifications to the EMPr to the relevant stakeholders.</li> </ul>
developer Environmental Officer (dEO)	Role  The dEOs will report to the Project Manager and are responsible for implementation of the EMPr, environmental monitoring and reporting, providing environmental input to the Project Manager and Contractor's Manager, liaising with contractors and the landowners as well as a range of environmental coordination responsibilities.  Responsibilities  - Be fully conversant with the EMPr;

Responsible Person(s)	Role and Responsibilities
	- Be familiar with the recommendations and mitigation measures of this EMPr, and implement these measures;
	- Ensure that all stipulations within the EMPr are communicated and adhered to by the Employees, Contractor(s);
	- Confine the development site to the demarcated area;
	- Conduct environmental internal audits with regards to EMPr and authorisation compliance (on cEO);
	- Assist the contractors in addressing environmental challenges on site;
	- Assist in incident management:
	- Reporting environmental incidents to developer and ensuring that corrective action is taken, and lessons learnt shared;
	<ul> <li>Assist the contractor in investigating environmental incidents and compile investigation reports;</li> </ul>
	- Follow-up on pre-warnings, defects, non-conformance reports;
	- Measure and communicate environmental performance to the Contractor;
	- Conduct environmental awareness training on site together with ECO and cEO;
	- Ensure that the necessary legal permits and / or licenses are in place and up to date;
	- Acting as Developer's Environmental Representative on site and work together with the ECO and contractor;
Contractor	Role_
	The Contractor appoints the cEO and has overall responsibility for ensuring that all work, activities, and actions linked to the delivery of the contract are in line with the EMPr and that Method Statements are implemented as described. External contractors must ensure compliance with this EMPr while performing the onsite activities as per their contract with the Project Developer. The contractors are required, where specified, to provide Method Statements setting out in detail how the impact management actions contained in the EMPr will be implemented during the development or expansion of substation infrastructure for the transmission and distribution of electricity activities.
	<u>Responsibilities</u>
	<ul> <li>project delivery and quality control for the development services as per appointment;</li> </ul>
	<ul> <li>employ a suitably qualified person to monitor and report to the Project Developer's appointed person on the daily activities on-site during the construction period;</li> </ul>
	<ul> <li>ensure that safe, environmentally acceptable working methods and practices are implemented and that equipment is properly operated and maintained, to facilitate proper access and enable any operation to be carried out safely;</li> </ul>
	- attend on site meeting(s) prior to the commencement of activities to confirm the procedure and designated activity zones;

Responsible Person(s)	Role and Responsibilities				
	<ul> <li>ensure that contractors' staff repair, at their own cost, any environmental damage as a result of a contravention of the specifications contained in EMPr, to the satisfaction of the ECO.</li> </ul>				
contractor Environmental Officer	<u>Role</u>				
(cEO)	Each Contractor affected by the EMPr should appoint a cEO, who is responsible for the on-site implementation of the EMP relevant sections of the EMPr). The Contractor's representative can be the site agent; site engineer; a dedicated environm officer; or an independent consultant. The Contractor must ensure that the Contractor's Representative is suitably qualific perform the necessary tasks and is appointed at a level such that she/he can interact effectively with other site Contractors, the Environmental Control Officer and the public. As a minimum the cEO shall meet the following criteria:				
	<u>Responsibilities</u>				
	<ul> <li>Be on site throughout the duration of the project and be dedicated to the project;</li> </ul>				
	<ul> <li>Ensure all their staff are aware of the environmental requirements, conditions and constraints with respect to all of their activities on site;</li> </ul>				
	<ul> <li>Implementing the environmental conditions, guidelines and requirements as stipulated within the EA, EMPr and Method Statements;</li> </ul>				
	- Attend the Environmental Site Meeting;				
	<ul> <li>Undertaking corrective actions where non-compliances are registered within the stipulated timeframes;</li> </ul>				
	- Report back formally on the completion of corrective actions;				
	- Assist the ECO in maintaining all the site documentation;				
	<ul> <li>Prepare the site inspection reports and corrective action reports for submission to the ECO;</li> </ul>				
	- Assist the ECO with the preparing of the monthly report; and				
	<ul> <li>Where more than one Contractor is undertaking work on site, each company appointed as a Contractor will appoint a cEO representing that company.</li> </ul>				

#### 4. ENVIRONMENTAL DOCUMENTATION REPORTING AND COMPLIANCE

To ensure accountable and demonstrated implementation of the EMPr, a number of reporting systems, documentation controls and compliance mechanisms must be in place for all substation infrastructure projects as a minimum requirement.

#### 4.1 Document control/Filing system

The holder of the EA is solely responsible for the upkeep and management of the EMPr file. As a minimum, all documentation detailed below will be stored in the EMPr file. A hard copy of all documentation shall be filed, while an electronic copy may be kept where relevant. A duplicate file will be maintained in the office of the DSS (where applicable). This duplicate file must remain current and up-to-date. The filing system must be updated and relevant documents added as required. The EMPr file must be made available at all times on request by the CA or other relevant authorities. The EMPr file will form part of any environmental audits undertaken as prescribed in the EIA Regulations.

#### 4.2 Documentation to be available

At the outset of the project the following preliminary list of documents shall be placed in the filing system and be accessible at all times:

- Full copy of the signed EA from the CA in terms of NEMA, granting approval for the development or expansion;
- Copy of the generic and site specific EMPr as well as any amendments thereof;
- Copy of declaration of implementing generic EMPr and subsequent approval of site specific EMPr and amendments thereof;
- All method statements;
- Completed environmental checklists;
- Minutes and attendance register of environmental site meetings;
- An up-to-date environmental incident log;
- A copy of all instructions or directives issued;
- A copy of all corrective actions signed off. The corrective actions must be filed in such a way that a clear reference is made to the non-compliance record;
- Complaints register.

# 4.3 Weekly Environmental Checklist

The ECOs are required to complete a Weekly Environmental Checklist, the format of which is to be agreed prior to commencement of the activity. The ECOs are required to sign and date the checklist, retain a copy in the EMPr file and submit a copy of the completed checklist to the DSS on a weekly basis.

The checklists will form the basis for the Monthly Environmental Reports. Copies of all completed checklists will be attached as Annexures to the Environmental Audit Report as required in terms of the EIA Regulations.

#### 4.4 Environmental site meetings

Minutes of the environmental site meetings shall be kept. The minutes must include an attendance register and will be attached to the Monthly Report that is distributed to attendees. Each set of minutes must clearly record "Matters for Attention" that will be reviewed at the next meeting.

#### 4.5 Required Method Statements

The method statement will be done in such detail that the ECOs are enabled to assess whether the contractor's proposal is in accordance with the EMPr.

The method statement must cover applicable details with regard to:

- development procedures;
- materials and equipment to be used;
- getting the equipment to and from site;
- how the equipment/ material will be moved while on site;
- how and where material will be stored;
- the containment (or action to be taken if containment is not possible) of leaks or spills of any liquid or material that may occur;
- timing and location of activities;
- compliance/ non-compliance with the EMPr; and
- any other information deemed necessary by the ECOs.

Unless indicated otherwise by the Project Manager, the Contractor shall provide the following method statements to the Project Manager no less than 14 days prior to the commencement date of the activity:

- Site establishment Camps, Lay-down or storage areas, satellite camps, infrastructure;
- Batch plants;
- Workshop or plant servicing;
- Handling, transport and storage of Hazardous Chemical Substance's;
- Vegetation management Protected, clearing, aliens, felling;
- Access management Roads, gates, crossings etc.;
- Fire plan;
- Waste management transport, storage, segregation, classification, disposal (all waste streams);
- Social interaction complaints management, compensation claims, access to properties etc.;
- Water use (source, abstraction and disposal), access and all related information, crossings and mitigation;
- Emergency preparedness Spills, training, other environmental emergencies;
- Dust and noise management methodologies;
- Fauna interaction and risk management only if the risk was identified wildlife interaction especially on game farms; and
- Heritage and palaeontology management.

The ECOs shall monitor and ensure that the contractors perform in accordance with these method statements. Completed and agreed method statements between the holder of the EA and the contractor shall be captured in Appendix 1.

# 4.6 Environmental Incident Log (Diary)

The ECOs are required to maintain an up-to-date and current Environmental Incident Log (environmental diary). The Environmental Incident Log is a means to record all environmental incidents and/or all non-compliance notice would not be issued. An environmental incident is defined as:

- Any deviation from the listed impact management actions (listed in this EMPr) that may be addressed immediately by the ECOs. (For example a contractor's staff member littering or a drip tray that has not been emptied);
- Any environmental impact resulting from an action or activity by a contractor in contravention of
  the environmental stipulations and guidelines listed in the EMPr which as a single event would have
  a minor impact but which if cumulative and continuous would have a significant effect (for example
  no toilet paper available in the ablutions for an afternoon); and
- General environmental information such as road kills or injured wildlife.

The ECOs are to record all environmental incidents in the Environmental Incident Log. All incidents regardless of severity must be reported to the Developer. The Log is to be kept in the EMPr file and at a minimum the following will be recorded for each environmental incident:

- The date and time of the incident;
- Description of the incident;
- The name of the Contractor responsible;
- The incident must be listed as significant or minor;
- If the incident is listed as significant, a non-compliance notice must be issued, and recorded in the log;
- Remedial or corrective action taken to mitigate the incident; and
- Record of repeat minor offences by the same contractor or staff member.

The Environmental Incident Log will be captured in the EAR.

#### 4.7 Non-compliance

A non-compliance notice will be issued to the responsible contractor by the ECOs via the DSS or Project Manager. The non-compliance notice will be issued in writing; a copy filed in the EMPr file and will at a minimum include the following:

- Time and date of the non-compliance;
- Name of the contractor responsible;
- Nature and description of the non-compliance;
- Recommended / required corrective action; and
- Date by which the corrective action to be completed.
- The contractors shall act immediately when a notice of non-compliance is received and correct whatever is the cause for the issuing of the notice. Complaints received regarding activities on the development site pertaining to the environment shall be recorded in a dedicated register and the response noted with the date and action taken. The ECO should be made aware of any complaints. Any non-compliance with the agreed procedures of the EMPr is a transgression of the various statutes and laws that define the manner by which the environment is managed. Failure to redress the cause shall be reported to the relevant CA for them to deal with the transgression, as it deems fit. The contractor is deemed not to have complied with the EMPr if, inter alia, There is a deviation from the environmental conditions, impact management outcomes and impact management actions activities, as approved in generic and site specific EMPr as relevant as set out in the EMPr, which deviation has, or may cause, an environmental impact.

#### 4.8 Corrective action records

For each non-compliance notice issued, a documented corrective action must be recorded. On receiving a non-compliance notice from the DSS, the contractor's cEO will ensure that the corrective actions required take place within the stipulated timeframe. On completion of the corrective action the cEO is to issue a Corrective Action Report in writing to the ECOs. If satisfied that the corrective action has been completed, the ECOs are to sign-off on the Corrective Action Report, and attach the report to the non-compliance notice in the EMPr file. A corrective action is considered complete once the report has signed off by the ECOs.

# 4.9 Photographic record

A digital photographic record will be kept. The photographic record will be used to show before, during and post rehabilitation evidence of the project as well used in cases of damages claims if they arise. Each image must be dated, and a brief description note attached.

#### The Contractor shall:

1. Allow the ECOs access to take photographs of all areas, activities and actions.

The ECOs shall keep an electronic database of photographic records which will include:

- 1. Pictures of all areas designated as work areas, camp areas, development sites and storage areas taken before these areas are set up;
- 2. All bunding and fencing;
- 3. Road conditions and road verges;
- 4. Condition of all farm fences;
- 5. Topsoil storage areas;
- 6. All areas to be cordoned off during construction;
- 7. Waste management sites;
- 8. Ablution facilities (inside and out);
- 9. Any non-conformances deemed to be "significant";
- 10. All completed corrective actions for non-compliances;
- 11. All required signage;
- 12. Photographic recordings of incidents;
- 13. All areas before, during and post rehabilitation; and
- 14. Include relevant photographs in the Final Environmental Audit Report.

#### 4.10 Complaints register

The ECOs shall keep a current and up-to-date complaints register. The complaints register is to be a record of all complaints received from communities, stakeholders and individuals. The Complaints Record shall:

- 1. Record the name and contact details of the complainant;
- 2. Record the time and date of the complaint;
- 3. Contain a detailed description of the complaint;
- 4. Where relevant and appropriate, contain photographic evidence of the complaint or damage (ECOs to take relevant photographs); and
- 5. Contain a copy of the ECOs written response to each complaint received and keep a record of any further correspondence with the complainant. The ECO's written response will include a description

of any corrective action to be taken and must be signed by the Contractor, ECO and affected party. Where a damage claim is issued by the complainant, the ECOs shall respond as described in (section **4.11**) below.

#### 4.11 Claims for damages

In the event that a Claim for Damages is submitted by a community, landowner or individual, the ECOs shall:

- 1. Record the full detail of the complaint as described in (section 4.10) above;
- 2. The DPM will evaluate the claim and associated damage and submit the evaluation to the Senior Site Representative for approval;
- 3. Following consideration by the DPM, the claim is to be resolved and settled immediately, or the reason for not accepting the claim communicated in writing to the claimant. Should the claimant not accept this, the ECO shall, in writing report the incident to the Developer's negotiator and legal department; and
- 4. A formal record of the response by the ECOs to the claimant as well as the rectification of the method of making payments not amount will be recorded in the EMPr file.

#### 4.12 Interactions with affected parties

Open, transparent and good relations with affected landowners, communities and regional staff are an essential aspect to the successful management and mitigation of environmental impacts.

#### The ECOs shall:

- 1. Ensure that all queries, complaints and claims are dealt within an agreed timeframe;
- 2. Ensure that any or all agreements are documented, signed by all parties and a record of the agreement kept in the EMPr file;
- 3. Ensure that a complaints telephone numbers are made available to all landowners and affected parties; and
- 4. Ensure that contact with affected parties is courteous at all times;

#### 4.13 Environmental audits

Internal environmental audits of the activity and implementation of the EMPr must be undertaken. The findings and outcomes included in the EMPr file and submitted to the CA at intervals as indicated in the EA.

The ECOs must prepare a monthly EAR. The report will be tabled as the key point on the agenda of the Environmental Site Meeting. The Report is submitted for acceptance at the meeting and the final report will be circulated to the Project Manager and filed in the EMPr file. At a frequency determined by the EA, the ECOs shall submit the monthly reports to the CA. At a minimum the monthly report is to cover the following:

- Weekly Environmental Checklists;
- Deviations and non-compliances with the checklists;
- Non-compliances issued;
- Completed and reported corrective actions;
- Environmental Monitoring;
- General environmental findings and actions; and
- Minutes of the Bi-monthly Environmental Site Meetings.

#### 4.14 Final environmental audits

On final completion of the rehabilitation and/or requirements of the EA a final EAR is to be prepared and submitted to the CA. The EAR must comply with Appendix 7 of the EIA Regulations.

#### 5. IMPACT MANAGEMENT OUTCOMES AND IMPACT MANAGEMENT ACTIONS

This section provides a pre-approved generic EMPr template with aspects that are common to the development of substation infrastructure for the transmission and distribution of electricity. There is a list of aspects identified for the development or expansion of substation infrastructure for the transmission and distribution of electricity, and for each aspect a set of prescribed impact management outcomes and associated impact management actions have been identified. Holders of EAs are responsible to ensure the implementation of these outcomes and actions for all projects as a minimum requirement, in order to mitigate the impact of such aspects identified for the development or expansion of substation infrastructure for the transmission and distribution of electricity.

The template provided below is to be completed by providing the information under each heading for each environmental impact management action.

The completed template must be signed and dated on each page by both the contractor and the holder of the EA prior to commencement of the activity. The method statements prepared and agreed to by the holder of the EA must be appended to the template as Appendix 1. Each method statement must also be duly signed and dated on each page by the contactor and the holder of the EA. This template, once signed and dated, is legally binding. The holder of the EA will remain responsible for its implementation.

# 5.1 Environmental awareness training

Impact management outcome: All onsite staff are aware and understands the individual responsibilities in terms of this EMPr.

Impact Management Actions Implementation Monitoring						
Impact Management Actions	-			_		
	Responsible	Method of	Timeframe for	Responsible	Frequency	Evidence of
	person	implementation	implementation	person		compliance
<ul> <li>All staff must receive environmental awareness training prior to commencement of the activities;</li> <li>The Contractor must allow for sufficient sessions to train all personnel with no more than 20 personnel attending each course;</li> <li>Refresher environmental awareness training is available as and when required;</li> <li>All staff are aware of the conditions and controls linked to the EA and within the EMPr and made aware of their individual roles and responsibilities in achieving compliance with the EA and EMPr;</li> <li>The Contractor must erect and maintain information posters at key locations on site, and the posters must include the following information as a minimum:         <ul> <li>a) Safety notifications; and</li> <li>b) No littering.</li> </ul> </li> <li>Environmental awareness training must include as a minimum the following:         <ul> <li>a) Description of significant environmental impacts, actual or potential, related to their work activities;</li> <li>b) Mitigation measures to be implemented when carrying out specific activities;</li> <li>c) Emergency preparedness and response procedures;</li> <li>d) Emergency procedures;</li> <li>e) Procedures to be followed when working near or within sensitive areas;</li> <li>f) Wastewater management procedures;</li> <li>g) Water usage and conservation;</li> <li>h) Solid waste management procedures;</li> <li>i) Sanitation procedures;</li> </ul> </li> </ul>	The Contractor and the contractor Environmental Officer (cEO).	Compulsory     Environmental     Awareness     Training Sessions.     Information     Posters in accessible locations.	Pre-construction Phase.	The appointed Environmental Control Officer (ECO).	Monthly.	An Environmental Site File should be compiled and maintained by the cEO for the duration of the construction phase. This file should include proof of training, attendance registers, etc., and a copy of this file should be provided to the ECO, to append to the monthly audit reports.

j) Fire prevention; and			
k) Disease prevention.			
<ul> <li>A record of all environmental awareness training courses undertaken as</li> </ul>			
part of the EMPr must be available;			
<ul> <li>Educate workers on the dangers of open and/or unattended fires;</li> </ul>			
<ul> <li>A staff attendance register of all staff to have received environmental</li> </ul>			
awareness training must be available.			
<ul> <li>Course material must be available and presented in appropriate languages</li> </ul>			
that all staff can understand.			

#### 5.2 Site Establishment development

Impact management outcome: Impacts on the environment are minimised during site establishment and the development footprint are kept to demarcated development area. **Impact Management Actions Implementation** Monitoring Timeframe for Responsible Method Responsible Evidence Frequency person implementation implementation person compliance A method statement must be provided by the contractor prior to any onsite The **Submission** Pre-construction The As Method Evidence of compliance activity that includes the layout of the construction camp in the form of a plan Contractor. relevant Method Phase. appointed Statements Statement(s) for showing the location of key infrastructure and services (where applicable), ECO. are and copies of including but not limited to offices, overnight vehicle parking areas, stores, the approval. submitted. all approved workshop, stockpile and lay down areas, hazardous materials storage areas and monthly Method Statements (including fuels), the batching plant (if one is located at the construction camp), monitoring. designated access routes, equipment cleaning areas and the placement of staff must be appended to accommodation, cooking and ablution facilities, waste and wastewater the management; preconstruction Location of camps must be within approved area to ensure that the site does not impact on sensitive areas identified in the environmental assessment or site walk audit report. through; Sites must be located where possible on previously disturbed areas; The camp must be fenced in accordance with Section 5.5: Fencing and gate installation: and The use of existing accommodation for contractor staff, where possible, is encouraged.

# 5.3 Access restricted areas

Impact management outcome: Access to restricted areas prevented.								
Impact Management Actions	Implementation	n		Monitoring				
	Responsible	Method of	Timeframe for	Responsible	Frequency	Evidence of compliance		
	person	implementation	implementation	person				
<ul> <li>Identification of access restricted areas is to be informed by the environmental assessment, site walk through, and any additional areas identified during development;</li> <li>Erect, demarcate and maintain a temporary barrier with clear signage around the perimeter of any access restricted area, colour coding could be used if appropriate; and</li> <li>Unauthorised access and development related activity inside access restricted areas is prohibited.</li> </ul>	Contractor and the ECO.	Demarcation and the placement of relevant signage.	Pre-construction Phase.	The ECO.	Monthly.	The ECO must monitor the site to ensure that all restricted areas have been demarcated (photographic evidence) and that construction is not taking place within these areas.		

# 5.4 Access roads

mpact Management Actions	Implementation		Monitoring			
	Responsible	Method of	Timeframe for	Responsible	Frequency	Evidence of
	person	implementation	implementation	person		compliance
<ul> <li>An access agreement must be formalised and signed by the DPM, Contractor and landowner before commencing with the activities;</li> <li>All private roads used for access to the servitude must be maintained and upon completion of the works, be left in at least the original condition</li> <li>All contractors must be made aware of all these access routes.</li> <li>Any access route deviation from that in the written agreement must be closed and re-vegetated immediately, at the contractor's expense;</li> <li>Maximum use of both existing servitudes and existing roads must be made to minimize further disturbance through the development of new roads;</li> <li>In circumstances where private roads must be used, the condition of the said roads must be recorded in accordance with section 4.9: photographic record; prior to use and the condition thereof agreed by the landowner, the</li> </ul>	The Developer Site Supervisor (DSS), the Contractor and the affected Landowners.	Formal access agreement.	Construction Phase.	The ECO.	Once-off, and monthly reporting.	The Contractor must provide the ECO with a copy of the access agreement, as well as any specific (agreed-upon) conditions.

DPM, and the contractor;			
<ul> <li>Access roads in flattish areas must follow fence lines and tree belts to avoid</li> </ul>			
fragmentation of vegetated areas or croplands			
<ul> <li>Access roads must only be developed on pre-planned and approved roads.</li> </ul>			

# 5.5 Fencing and Gate installation

Impact management outcome: Minimise impact to the environment and ensure safe and controlled access to the site through the erection of fencing and gates where required.								
Impact Management Actions	Implementati		agir the erection of fello	Monitoring	There required			
impact Munugement Actions	Responsible	Method of	Timeframe for	Responsible	Frequency	Evidence of		
	•			·	rrequeriey	compliance		
	person	implementation	implementation	person	A -	•		
Use existing gates provided to gain access to all parts of the area authorised for  development, where possible.	The Contractor.	Supervision.	Construction Phase	The ECO.	As	Photographic		
development, where possible;	Contractor.		and prior to the commencement of		required and	evidence should be		
<ul> <li>Existing and new gates to be recorded and documented in accordance with section 4.9: photographic record;</li> </ul>			the Operational		reporting	included in		
<ul> <li>All gates must be fitted with locks and be kept locked at all times during the</li> </ul>			Phase.		monthly.	the monthly		
development phase, unless otherwise agreed with the landowner;			i ilasei		oy.	audit reports.		
<ul> <li>At points where the line crosses a fence in which there is no suitable gate within</li> </ul>								
the extent of the line servitude, on the instruction of the DPM, a gate must be								
installed at the approval of the landowner;								
Care must be taken that the gates must be so erected that there is a gap of no								
more than 100 mm between the bottom of the gate and the ground;								
Where gates are installed in jackal proof fencing, a suitable reinforced concrete								
sill must be provided beneath the gate;								
<ul> <li>Original tension must be maintained in the fence wires;</li> </ul>								
<ul> <li>All gates installed in electrified fencing must be re-electrified;</li> </ul>								
All demarcation fencing and barriers must be maintained in good working order								
for the duration of the development activities;								
Fencing must be erected around the camp, batching plants, hazardous storage								
areas, and all designated access restricted areas, where applicable;								
<ul> <li>Any temporary fencing to restrict the movement of life-stock must only be</li> </ul>								
erected with the permission of the landowner.								
<ul> <li>All fencing must be developed of high-quality material bearing the SABS mark;</li> </ul>								
<ul> <li>The use of razor wire as fencing must be avoided;</li> </ul>								
<ul> <li>Fenced areas with gate access must remain locked after hours, during weekends</li> </ul>								

	and on holidays if staff is away from site. Site security will be required at all			
	times;			
-	On completion of the development phase all temporary fences are to be removed;			
_	The contractor must ensure that all fence uprights are appropriately removed,			
	ensuring that no uprights are cut at ground level but rather removed completely.			

# 5.6 Water Supply Management

Impact management outcome: Undertake responsible water usage.						
Impact Management Actions	Implementati	on		Monitoring		
	Responsible	Method of	Timeframe for	Responsible	Frequency	Evidence of
	person	implementation	implementation	person		compliance
<ul> <li>All abstraction points or bore holes must be registered with the DWS and suitable</li> </ul>	The	Environmental	Construction	The cEO and	Daily (cEO)	The cEO
water meters installed to ensure that the abstracted volumes are measured on a	Contractor.	Awareness	Phase.	the ECO.	and	should report
daily basis;		Training.			monthly	to the ECO
<ul> <li>The Contractor must ensure the following:</li> </ul>		<ul> <li>Monitoring and</li> </ul>			(ECO).	and
a. The vehicle abstracting water from a river does not enter or cross it and does		supervision.				photographic
not operate from within the river;						evidence
b. No damage occurs to the riverbed or banks and that the abstraction of water						should be
does not entail stream diversion activities; and						included in
c. All reasonable measures to limit pollution or sedimentation of the downstream						the monthly
watercourse are implemented.						audit reports.
<ul> <li>Ensure water conservation is being practiced by:</li> </ul>						
a. Minimising water use during cleaning of equipment;						
b. Undertaking regular audits of water systems; and						
c. Including a discussion on water usage and conservation during environmental						
awareness training.						
d. The use of grey water is encouraged.						

# 5.7 Storm and wastewater management

**Impact management outcome:** Impacts to the environment caused by storm water and wastewater discharges during construction are avoided.

Impact Management Actions	Implementati	ion		Monitoring		
	Responsible	Method of	Timeframe for	Responsible	Frequency	Evidence of
	person	implementation	implementation	person		compliance
<ul> <li>Runoff from the cement/ concrete batching areas must be strictly controlled, and contaminated water must be collected, stored and either treated or disposed of off-site, at a location approved by the project manager;</li> <li>All spillage of oil onto concrete surfaces must be controlled by the use of an approved absorbent material and the used absorbent material disposed of at an appropriate waste disposal facility;</li> <li>Natural storm water runoff not contaminated during the development and clean water can be discharged directly to watercourses and water bodies, subject to the</li> </ul>	The Contractor.	The implementation of the Stormwater Management Plan.	Construction Phase.	The cEO and the ECO.	Monthly.	Photographic evidence should be included in the monthly audit reports. The ECO should monitor the Contractor's
Project Manager's approval and support by the ECO;  Water that has been contaminated with suspended solids, such as soils and silt, may be released into watercourses or water bodies only once all suspended solids have been removed from the water by settling out these solids in settlement ponds. The release of settled water back into the environment must be subject to the Project Manager's approval and support by the ECO.						compliance with the Stormwater Management Plan.

# 5.8 Solid and hazardous waste management

Impact management outcome: Wastes are appropriately stored, handled and safely disposed of at a recognised waste facility.

Impact Management Actions	Implementati	on		Monitoring		
	Responsible	Method of	Timeframe for	Responsible	Frequency	Evidence of
	person	implementation	implementation	person		compliance
<ul> <li>All measures regarding waste management must be undertaken using an integrated waste management approach;</li> <li>Sufficient, covered waste collection bins (scavenger and weatherproof) must be provided;</li> <li>A suitably positioned and clearly demarcated waste collection site must be identified and provided;</li> <li>The waste collection site must be maintained in a clean and orderly manner;</li> </ul>		The implementation of the Waste Management Plan.	Construction Phase.	The ECO.	Monthly.	Copies of the waste disposal certificates must be submitted to the ECO for inclusion in the audit reports.

Waste must be segregated into separate bins and clearly marked for each waste			The ECO should
type for recycling and safe disposal;			monitor the
<ul> <li>Staff must be trained in waste segregation;</li> </ul>			Contractor's
<ul> <li>Bins must be emptied regularly;</li> </ul>			compliance with
<ul> <li>General waste produced onsite must be disposed of at registered waste disposal</li> </ul>			the Waste
sites/ recycling company;			Management
<ul> <li>Hazardous waste must be disposed of at a registered waste disposal site;</li> </ul>			Plan.
<ul> <li>Certificates of safe disposal for general, hazardous and recycled waste must be</li> </ul>			
maintained.			

# 5.9 Protection of watercourses and estuaries

Impact management outcome: Pollution and contamination of the watercourse enviro	nment and or estua	ary erosion are prev	rented.				
Impact Management Actions	Implementation			Monitoring			
	Responsible	Method of	Timeframe for	Responsible	Frequency	Evidence of	
	person	implementation	implementation	person		compliance	
<ul> <li>All watercourses must be protected from direct or indirect spills of pollutants such as solid waste, sewage, cement, oils, fuels, chemicals, aggregate tailings, wash and contaminated water or organic material resulting from the Contractor's activities;</li> <li>In the event of a spill, prompt action must be taken to clear the polluted or affected areas;</li> <li>Where possible, no development equipment must traverse any seasonal or permanent wetland</li> <li>No return flow into the estuaries must be allowed and no disturbance of the Estuarine functional Zone should occur;</li> <li>Development of permanent watercourse or estuary crossing must only be undertaken where no alternative access to tower position is available;</li> <li>There must not be any impact on the long-term morphological dynamics of watercourses or estuaries;</li> <li>Existing crossing points must be favored over the creation of new crossings (including temporary access)</li> <li>When working in or near any watercourse or estuary, the following environmental controls and consideration must be taken:         <ul> <li>a) Water levels during the period of construction;</li> </ul> </li> </ul>	The Contractor.	Adherence to the conditions of all General Authorisations and/or Water Use Licenses.	Construction Phase.	The ECO.	Monthly.	All conditions of the General Authorisations and/or Water Use Licenses must be included in the ECO's audit checklist. Photographic evidence should be included in the monthly audit reports.	

No altering of the bed, banks, course or characteristics of a watercourse			
b) During the execution of the works, appropriate measures to prevent			
pollution and contamination of the riparian environment must be implemented			
e.g. including ensuring that construction equipment is well maintained;			
c) Where earthwork is being undertaken in close proximity to any watercourse,			
slopes must be stabilised using suitable materials, i.e. sandbags or geotextile			
fabric, to prevent sand and rock from entering the channel; and			
d) Appropriate rehabilitation and re-vegetation measures for the watercourse			
banks must be implemented timeously. In this regard, the banks should be			
appropriately and incrementally stabilised as soon as development allows.			

# 5.10 Vegetation clearing

Impact management outcome: Vegetation clearing is restricted to the authorised development footprint of the proposed infrastructure.								
Impact Management Actions	Implementation			Monitoring				
	Responsible	Method of	Timeframe for	Responsible	Frequency	Evidence of compliance		
	person	implementation	implementation	person				
General:	The Contractor	• Applications for	Pre-	The ECO.	Monthly.	Copies of all relevant		
- Indigenous vegetation which does not interfere with the	and a Botanical	all necessary	Construction			permits must be		
development must be left undisturbed;	Specialist	permits.	and			included in the pre-		
<ul> <li>Protected or endangered species may occur on or near the</li> </ul>		<ul> <li>Implementation</li> </ul>	Construction			construction audit		
development site. Special care should be taken not to damage such	undertake	of the Alien	Phases.			report, compliance		
species;	Floral Search	Vegetation				with the Alien		
<ul> <li>Search, rescue and replanting of all protected and endangered</li> </ul>	and Rescue).	Management				Vegetation		
species likely to be damaged during project development must be		Plan.				Management Plan		
identified by the relevant specialist and completed prior to any		• Thorough Floral				must be monitored,		
development or clearing;		Search and				and photographic		
<ul> <li>Permits for removal must be obtained from the relevant CA prior to</li> </ul>		Rescue by a				evidence of replanting		
the cutting or clearing of the affected species, and they must be		suitably qualified				of Search and Rescue		
filed;		specialist.				vegetation must be		
<ul> <li>The Environmental Audit Report must confirm that all identified</li> </ul>		<ul> <li>Compilation of a</li> </ul>				included in the audit		
species have been rescued and replanted and that the location of		list of all species				reports. The ECO		
replanting is compliant with conditions of approvals;		which require				should provide		
<ul> <li>Trees felled due to construction must be documented and form part</li> </ul>		rescue and				photographic evidence		
						of all species which		

<ul> <li>of the Environmental Audit Report;</li> <li>Rivers and watercourses must be kept clear of felled trees, vegetation cuttings and debris;</li> <li>Only a registered pest control operator may apply herbicides on a commercial basis and commercial application must be carried out under the supervision of a registered pest control operator, supervision of a registered pest control operator or is appropriately trained;</li> <li>A daily register must be kept of all relevant details of herbicide usage;</li> <li>No herbicides must be used in estuaries;</li> <li>All protected species and sensitive vegetation not removed must be clearly marked and such areas fenced off in accordance to <i>Section 5.3: Access restricted areas</i>.</li> <li>Alien invasive vegetation must be removed and disposed of at a licensed waste management facility.</li> </ul>	replanting, including the identification of a suitable location for replanting.  Monitoring.	have been rescued and replanted. The ECO must document all herbicide usage and ensure that a suitably qualified individual applies such herbicides (if required).
--	--	---

# 5.11 Protection of fauna

Impact management outcome: Disturbance to fauna is minimised.								
Impact Management Actions	Implementati	on		Monitoring				
	Responsible	Method of	Timeframe for	Responsible	Frequency	Evidence of compliance		
	person	implementation	implementation	person				
<ul> <li>No interference with livestock must occur without the landowner's written consent and with the landowner or a person representing the landowner being present;</li> <li>The breeding sites of raptors and other wild birds species must be taken into consideration during the planning of the development programme;</li> <li>Breeding sites must be kept intact and disturbance to breeding birds must be avoided. Special care must be taken where nestlings or fledglings are present;</li> <li>Special recommendations of the avian specialist must be adhered to at all times to prevent unnecessary disturbance of birds;</li> </ul>	Contractor.	Implementation of the mitigation measures stipulated in the Ecological Assessment Report.     Relevant Faunal Permits.     Faunal Search and Rescue by a suitably qualified specialist.     Snakes which occur within the	Pre- construction and Construction Phases.	The ECO.	Monthly.	The compliance with the conditions and mitigation measures must be audited by the ECO. Copies of any permits must be included in the audit reports. The ECO must ensure that any snakes, found within the development footprint, are removed by a suitably experienced snake handler. The ECO should		

<ul> <li>No poaching must be tolerated under any circumstances. All</li> </ul>	development	inc	clude the type of
animal dens in close proximity to the works areas must be	footprints should be	sn	ake(s) found in the
marked as Access restricted areas;	removed and	au	dit reports and provide
<ul> <li>No deliberate or intentional killing of fauna is allowed;</li> </ul>	relocated by an	de	tails of the removal as
<ul> <li>In areas where snakes are abundant, snake deterrents to be</li> </ul>	experienced snake	we	ell as the area of
deployed on the pylons to prevent snakes climbing up, being	handler. Snake	re	location. Contact details
electrocuted and causing power outages; and	deterrents should be	of	a suitably experienced
<ul> <li>No Threatened or Protected species (ToPs) and/or protected</li> </ul>	installed, where	sn	ake handler must be
fauna as listed according NEMBA (Act No. 10 of 2004) and	necessary.	av	ailable on site.
relevant provincial ordinances may be removed and/or	• Installation of bird		
relocated without appropriate authorisations/permits.	guards and diverters,		
	where necessary.		

# 5.12 Protection of heritage resources

Impact management outcome: Impact to heritage resources is minimised.								
Impact Management Actions	Implementati	on		Monitoring				
	Responsible person	Method of implementation	Timeframe for implementation	Responsible person	Frequency	Evidence of compliance		
<ul> <li>Identify, demarcate and prevent impact to all known sensitive heritage features on site in accordance with the No-Go procedure in <i>Section 5.3: Access restricted areas</i>;</li> <li>Carry out general monitoring of excavations for potential fossils, artefacts and material of heritage importance;</li> <li>All work must cease immediately, if any human remains and/or other archaeological, palaeontological and historical material are uncovered. Such material, if exposed, must be reported to the nearest museum, archaeologist/ palaeontologist (or the South African Police Services), so that a systematic and professional investigation can be undertaken. Sufficient time must be allowed to remove/collect such material before development recommences.</li> </ul>	The	Demarcation of identified sensitive heritage resources.     Education in the identification of sensitive archaeological and palaeontologic al resources.     Relevant permits.	Pre- Construction and Construction Phases.	The ECO and a suitably qualified Archaeologica I and/or Palaeontologi cal Specialist (if or when required).	Monthly (ECO) and when required (the Specialists).	The ECO should include photographic evidence of the demarcated site(s) in the monthly audit reports. Copies of all permits must be included in the audit reports. The ECO should advise the Contractor on the correct course of action should potentially sensitive archaeological and/or palaeontological resources be discovered within the site.		

# 5.13 Safety of the public

**Impact management outcome:** All precautions are taken to minimise the risk of injury, harm or complaints.

Impact Management Actions	Implementati	on		Monitoring	Monitoring			
	Responsible	Method of	Timeframe f	r Responsible	Frequency	Evidence of compliance		
	person	implementation	implementation	person				
Identify fire hazards, demarcate and restrict public access to	The	Monitoring.	Construction	The cEO and	•	•		
<ul> <li>these areas as well as notify the local authority of any potential threats e.g. large brush stockpiles, fuels etc.;</li> <li>All unattended open excavations must be adequately fenced or demarcated;</li> </ul>	Contractor.		Phase.	the ECO.	(cEO) and monthly (ECO).	maintain an incident and complaints register. All incidents and complaints must be reported to the ECO and the Developer's Project		
<ul> <li>Adequate protective measures must be implemented to prevent unauthorised access to and climbing of partly constructed towers and protective scaffolding;</li> <li>Ensure structures vulnerable to high winds are secured;</li> <li>Maintain an incidents and complaints register in which all incidents or complaints involving the public are logged.</li> </ul>						Manager (DPM). The incident and complaints register must be submitted to the ECO monthly for inclusion in the audit reports.		

#### 5.14 Sanitation

Impact management outcome: Clean and well-maintained toilet facilities are available to all staff in an effort to minimise the risk of disease and impact to the environment.

Impact Management Actions	Implementation	on		Monitoring	Monitoring				
	Responsible	Responsible Method of Timeframe		Responsible	Frequency	Evidence of compliance			
	person	implementation	implementation	person					
Mobile chemical toilets are installed onsite if no other ablution facilities are	The	The	Construction	The ECO.	As	Copies of the wase			
available;	Contractor.	implementation	Phase.		required	disposal certificates			
The use of ablution facilities and or mobile toilets must be used at all times		of the Waste			and	must be submitted to			
and no indiscriminate use of the veld for the purposes of ablutions must be		Management			monthly.	the ECO for inclusion in			
permitted under any circumstances;		Plan.				the audit reports. The			
<ul> <li>Where mobile chemical toilets are required, the following must be ensured:</li> </ul>						ECO should monitor			
a) Toilets are located no closer than 100 m to any watercourse or water						the Contractor's			
body;						compliance with the			
b) Toilets are secured to the ground to prevent them from toppling due to						Waste Management			

wind or any other cause; c) No spillage occurs when the toilets are cleaned or emptied, and the contents are managed in accordance with the EMPr; d) Toilets have an external closing mechanism and are closed and secured from the outside when not in use to prevent toilet paper from being blown out; e) Toilets are emptied before long weekends and workers holidays, and must be locked after working hours; f) Toilets are serviced regularly, and the ECO must inspect toilets to ensure compliance to health standards;	general sanitation o	vell as the levels of on the site.
<ul> <li>A copy of the waste disposal certificates must be maintained.</li> </ul>		

# 5.15 Prevention of disease

Impact Management outcome: All necessary precautions linked to the spread of disease are taken.								
Impact Management Actions	Implementati	on		Monitoring				
	Responsible	Responsible Method of Tin		Responsible	Frequency	Evidence	of	
	person	implementation	implementation	person		compliance		
<ul> <li>Undertake environmentally friendly pest control in the camp area;</li> </ul>	The	Information	Construction	The ECO.	Monthly.	The ECO sho	ould	
Ensure that the workforce is sensitised to the effects of sexually transmitted	Contractor.	posters,	Phase.			monitor	the	
diseases, especially HIV AIDS;		including				compliance v	with	
<ul> <li>The Contractor must ensure that information posters on AIDS are displayed</li> </ul>		contact details				these managem		
in the Contractor Camp area;		of suitable				actions thro	ough	
<ul> <li>Information and education relating to sexually transmitted diseases to be</li> </ul>		support.				verbal discuss	ions	
made available to both construction workers and local community, where		• Provision of				with the Contra	ctor	
applicable;		medical				and photogra	phic	
<ul> <li>Free condoms must be made available to all staff on site at central points;</li> </ul>		guidance and				evidence	of	
<ul> <li>Medical support must be made available;</li> </ul>		support, where				information poste	ers.	
<ul> <li>Provide access to Voluntary HIV Testing and Counselling Services.</li> </ul>		necessary.						

# 5.16 Emergency procedures

Impact management outcome: Emergency procedures are in place to enable a rapid and effective response to all types of environmental emergencies.								
Impact Management Actions	Implementati	Implementation			Monitoring			
	Responsible	Method	of	Timeframe	for	Responsible	Frequency	Evidence of compliance

	person	implementation	implementation	person		
<ul> <li>Compile an Emergency Response Action Plan (ERAP) prior to the commencement of the proposed project;</li> <li>The Emergency Plan must deal with accidents, potential spillages and fires in line with relevant legislation;</li> <li>All staff must be made aware of emergency procedures as part of environmental awareness training;</li> <li>The relevant local authority must be made aware of a fire as soon as it starts;</li> <li>In the event of emergency necessary mitigation measures to contain the spill or leak must be implemented (see <i>Hazardous Substances section 5.17</i>).</li> </ul>	Contractor.	Implementation of the Emergency Response Action Plan.	All phases of development.	The ECO.	Monthly.	The ECO should ensure that the Contractor has compiled an Emergency Response Action Plan and that emergency contact details are available at suitable locations within the construction site. Photographic evidence of the emergency contact details must be included in the audit reports.

# 5.17 Hazardous substances

Impact management outcome: Safe storage, handling, use and disposal of hazardous substances.

Impact Management Actions	Implementati	on		Monitoring		
	Responsible	Method of	Timeframe for	Responsible	Frequency	Evidence of
	person	implementation	implementation	person		compliance
<ul> <li>The use and storage of hazardous substances to be minimised and non-hazardous and non-toxic alternatives substituted where possible;</li> <li>All hazardous substances must be stored in suitable containers as defined in the</li> </ul>	The Contractor.	<ul><li>Method Statement(s).</li><li>Implementation</li></ul>	Construction Phase.	The cEO and the ECO.	Daily (cEO) and monthly	The cEO and the ECO must monitor the
Method Statement;  Containers must be clearly marked to indicate contents, quantities and safety		of the Stormwater			(ECO).	Contractor's compliance
requirements;  - All storage areas must be bunded. The bunded area must be of sufficient		Management Plan.				with all relevant
capacity to contain a spill / leak from the stored containers;  - Bunded areas to be suitably lined with a SABS approved liner;		• Implementation of the Waste				Method Statements,
<ul> <li>An Alphabetical Hazardous Chemical Substance (HCS) control sheet must be drawn up and kept up to date on a continuous basis;</li> </ul>		Management Plan.				the Stormwater
<ul> <li>All hazardous chemicals that will be used on site must have Material Safety Data Sheets (MSDS);</li> </ul>		• Implementation of the Emergency				Management Plan, the
<ul> <li>All employees working with HCS must be trained in the safe use of the substance and according to the safety data sheet;</li> </ul>		Response Action Plan.				Waste Management

- Employees handling hazardous substances / materials must be aware of the potential impacts and follow appropriate safety measures. Appropriate personal protective equipment must be made available;
- The Contractor must ensure that diesel and other liquid fuel, oil and hydraulic fluid is stored in appropriate storage tanks or in bowsers;
- The tanks/ bowsers must be situated on a smooth impermeable surface (concrete) with a permanent bund. The impermeable lining must extend to the crest of the bund and the volume inside the bund must be 130% of the total capacity of all the storage tanks/ bowsers (110% statutory requirement plus an allowance for rainfall);
- The floor of the bund must be sloped, draining to an oil separator;
- Provision must be made for refueling at the storage area by protecting the soil with an impermeable groundcover. Where dispensing equipment is used, a drip tray must be used to ensure small spills are contained;
- All empty externally dirty drums must be stored on a drip tray or within a bunded area:
- No unauthorised access into the hazardous substances' storage areas must be permitted;
- No smoking must be allowed within the vicinity of the hazardous storage areas;
- Adequate fire-fighting equipment must be made available at all hazardous storage areas;
- Where refueling away from the dedicated refueling station is required, a mobile refueling unit must be used. Appropriate ground protection such as drip trays must be used;
- An appropriately sized spill kit kept onsite relevant to the scale of the activity/s involving the use of hazardous substance must be available at all times;
- The responsible operator must have the required training to make use of the spill kit in emergency situations;
- An appropriate number of spill kits must be available and must be located in all areas where activities are being undertaken;
- In the event of a spill, contaminated soil must be collected in containers and stored in a central location and disposed of according to the National Environmental Management: Waste Act 59 of 2008. Refer to Section 5.7 for procedures concerning storm- and wastewater management and 5.8 for solid and hazardous waste management.

Plan, and the **Emergency** Response Action Plan (if/when required). In addition, the ECO should monitor the availability and use of spill kits and drip travs within the site. Copies of the HCS control sheet and the MSDS must be included in the audit reports.

# 5.18 Workshop, equipment maintenance and storage

Impact Management Actions	Implementati	on		Monitoring		
	Responsible	Method of	Timeframe for	Responsible	Frequency	Evidence of compliance
	person	implementation	implementation	person		
<ul> <li>Where possible and practical all maintenance of vehicles and equipment must take place in the workshop area;</li> <li>During servicing of vehicles or equipment, especially where emergency repairs are effected outside the workshop area, a suitable drip tray must be used to prevent spills onto the soil. The relevant local authority must be made aware of a fire as soon as it starts;</li> <li>Leaking equipment must be repaired immediately or be removed from site to facilitate repair;</li> <li>Workshop areas must be monitored for oil and fuel spills;</li> <li>Appropriately sized spill kit kept onsite relevant to the scale of the</li> </ul>	The Contractor.	Method     Statement(s).     Implementation     of the     Stormwater     Management     Plan.     Implementation     of the Waste     Management	Construction Phase.	The cEO and the ECO.	Daily (cEO) and monthly (ECO).	The cEO and the ECO must monitor the Contractor's compliance with all relevant Method Statements, the Stormwater Management Plan, and the Waste Management. In
<ul> <li>Appropriately sized spill kit kept offsite relevant to the scale of the activity taking place must be available;</li> <li>The workshop area must have a bunded concrete slab that is sloped to facilitate runoff into a collection sump or suitable oil / water separator where maintenance work on vehicles and equipment can be performed;</li> <li>Water drainage from the workshop must be contained and managed in accordance Section 5.7: Storm- and wastewater management.</li> </ul>		Plan.				addition, the ECO should monitor the availability and use of spill kits and drip trays within the site.

# 5.19 Batching plants

Impact management outcome: Minimise spillages and contamination of soil, surface water and groundwater.

	,	3				
Impact Management Actions	Implementation	on		Monitoring		
	Responsible Method of Timeframe f			Responsible	Frequency	Evidence of compliance
	person	implementation	implementation	person		
<ul> <li>Concrete mixing must be carried out on an impermeable surface;</li> </ul>	The	• Erect temporary	Construction	The ECO.	Monthly.	The ECO must monitor the
<ul> <li>Batching plants areas must be fitted with a containment facility for</li> </ul>	Contractor.	fencing around	Phase.			Contractor's compliance
the collection of cement laden water.		the batching				with the Stormwater
		plant(s).				Management Plan and the

<ul> <li>Dirty water from the batching plant must be contained to prevent</li> </ul>	Method	Waste Management Plan.
soil and groundwater contamination	Statement(s).	The ECO should provide
<ul> <li>Bagged cement must be stored in an appropriate facility and at least</li> </ul>	Implementation	photographic evidence of
10 m away from any water courses, gullies and drains;	of the	the necessary temporary
<ul> <li>A washout facility must be provided for washing of concrete</li> </ul>	Stormwater	fencing, which is erected
associated equipment. Water used for washing must be restricted;	Management	around batching plants. In
<ul> <li>Hardened concrete from the washout facility or concrete mixer can</li> </ul>	Plan.	addition, the ECO should
either be reused or disposed of at an appropriate licenced disposal	Implementation	obtain proof that excess
facility;	of the Waste	materials have been
<ul> <li>Empty cement bags must be secured with adequate binding material</li> </ul>	Management	disposed of at a registered
	Plan.	disposal facility. Copies of
		any Method Statements
		relating to the batching
· · · · · · · · · · · · · · · · · · ·		plant(s) and proof of
·		waste disposal must be
· · · · · · · · · · · · · · · · · · ·		included in the audit
		reports.
· · · · · · · · · · · · · · · · · · ·	of the Waste Management	materials have been disposed of at a registered disposal facility. Copies of any Method Statements relating to the batching plant(s) and proof of waste disposal must be included in the audit

#### 5.20 Dust emissions

Impact management outcome: Dust prevention measures are applied to minimise the generation of dust.							
Impact Management Actions	Implementation	on		Monitoring			
	Responsible	Method of	Timeframe for	Responsible	Frequency	Evidence of compliance	
	person	implementation	implementation	person			
<ul> <li>Take all reasonable measures to minimise the generation of dust as a result of project development activities to the satisfaction of the ECO;</li> <li>Removal of vegetation must be avoided until such time as soil stripping is required and similarly exposed surfaces must be re- vegetated or stabilised as soon as is practically possible;</li> <li>Excavation, handling and transport of erodible materials must be avoided under high wind conditions or when a visible dust plume is present;</li> </ul>	The Contractor.	Implementation of impact management actions (this report) and relevant mitigation measures (Basic	Construction Phase.	The cEO and ECO.	Daily (cEO) and monthly (ECO).	The compliance with these management actions, as well as the mitigation measures stipulated in the Basic Assessment Report, must be indicated in the monthly audit	
<ul> <li>During high wind conditions, the ECO must evaluate the situation and</li> </ul>		Assessment				reports. The cEO ar	

make recommendations as to whether dust-damping measures are	Report).	ECO should ensure
adequate, or whether working will cease altogether until the wind speed		that any complaints
drops to an acceptable level;		relating to dust are
Where possible, soil stockpiles must be located in sheltered areas where		recorded in the
they are not exposed to the erosive effects of the wind;		incident and
<ul> <li>Where erosion of stockpiles becomes a problem, erosion control</li> </ul>		complaints register.
measures must be implemented at the discretion of the ECO;		
<ul> <li>Vehicle speeds must not exceed 40 km/h along dust roads or 20 km/h</li> </ul>		
when traversing unconsolidated and non-vegetated areas;		
<ul> <li>Straw stabilisation must be applied at a rate of one bale/10 m² and</li> </ul>		
harrowed into the top 100 mm of top material, for all completed		
earthworks;		
<ul> <li>For significant areas of excavation or exposed ground, dust suppression</li> </ul>		
measures must be used to minimise the spread of dust.		

# 5.21 Blasting

Impact management outcome: Impact to the environment is minimised through a safe blasting practice.								
Impact Management Actions	Implementati	on		Monitoring				
	Responsible	Method of	Timeframe for	Responsible	Frequency	Evidence of compliance		
	person	implementation	implementation	person				
<ul> <li>Any blasting activity must be conducted by a suitably licensed blasting contractor; and</li> <li>Notification of surrounding landowners, emergency services site personnel of blasting activity 24 hours prior to such activity taking place on Site.</li> </ul>	The Contractor.	<ul> <li>Notification of the landowners and surrounding landowners.</li> <li>Blasting activities must only occur within the authorised (EA) times.</li> </ul>	Construction Phase.	The ECO.	Limited to the specific blasting times (if any blasting is required).	undertaken in accordance with all		

#### **5.22** Noise

**Impact Management outcome:** Prevent unnecessary noise to the environment by ensuring that noise from development activity is mitigated. **Impact Management Actions** Implementation Monitoring Method Timeframe for Evidence of compliance Responsible Responsible Frequency implementation person implementation person The Contractor must keep noise level within acceptable limits, The the Construction The cEO and Daily (cEO) The noise levels must be Monitor Phase. ECO. and monthly monitored daily by the Restrict the use of sound amplification equipment for Contractor. construction (ECO). cEO, and the cEO must communication and emergency only; workers' adherence All vehicles and machinery must be fitted with appropriate to the Code of report on these levels to the ECO for inclusion in silencing technology and must be properly maintained; Conduct. the monthly audit reports. Any complaints received by the Contractor regarding noise No construction The ECO must monitor the must be recorded and communicated. Where possible or activities may take adherence of construction applicable, provide transport to and from the site on a daily place outside of the workers to the Code of authorised basis for construction workers; (EA)

times.

serviced

Ensure that vehicles

and machinery are

maintained regularly

to reduce noise.

and

Conduct. The ECO should

complaints relating to

noise are recorded in the

incident and complaints

that

any

ensure

register.

#### 5.23 Fire prevention

Develop a Code of Conduct for the construction phase in terms

of behaviour of construction staff. Operating hours as

determined by the environmental authorisation are adhered to

during the development phase. Where not defined, it must be

ensured that development activities must still meet the impact

management outcome related to noise management.

Impact management outcome: Prevention of uncontrollable fires.								
Impact Management Actions	Implementati	on		Monitoring				
	Responsible	Method of	Timeframe for	Responsible	Frequency	Evidence of compliance		
	person	implementation	implementation	person				
<ul> <li>Designate smoking areas where the fire hazard could be</li> </ul>	The	• Establishment of	Construction	The ECO.	Monthly.	The ECO should inspect the site		
regarded as insignificant;	Contractor	designated	Phase.			and liaise with the cEO and the		
<ul> <li>Firefighting equipment must be available on all vehicles</li> </ul>	and the cEO.	smoking areas.				Contractor regarding fire		
located on site;		Availability of				prevention precautions which are		
The local Fire Protection Agency (FPA) must be informed of		fire-fighting				in place within site. The ECO		
construction activities;		equipment at the				should review the Emergency		
						Response Action Plan and provide		

Contact numbers for the FPA and emergency services must	site camp.	photographic evidence of the
be communicated in environmental awareness training and	• Posters	designated smoking areas, posters
displayed at a central location on site;	containing	which contain emergency contact
<ul> <li>Two-way swop of contact details between ECO and FPA.</li> </ul>	emergency	details and the available fire-
	contact details.	fighting equipment. The ECO
	<ul><li>Implementation</li></ul>	should ensure that any incidents
	of the Emergency	relating to fire are recorded in the
	Response Action	incident and complaints register
	Plan.	and reported to the DPM.

# 5.24 Stockpiling and stockpile areas

Impact management outcome: Reduce erosion and sedimentation as a result of stockpiling.								
Impact Management Actions	Implementati	on		Monitoring				
	Responsible	Method of	Timeframe for	Responsible	Frequency	Evidence of compliance		
	person	implementation	implementation	person				
<ul> <li>All material that is excavated during the project development phase (either during piling (if required) or earthworks) must be stored appropriately on site in order to minimise impacts to watercourses, watercourses and water bodies;</li> <li>All stockpiled material must be maintained and kept clear of weeds and alien vegetation growth by undertaking regular weeding and control methods;</li> <li>Topsoil stockpiles must not exceed 2 m in height;</li> <li>During periods of strong winds and heavy rain, the stockpiles must be covered with appropriate material (e.g. cloth, tarpaulin etc.);</li> <li>Where possible, sandbags (or similar) must be placed at the bases of the stockpiled material in order to prevent erosion of the material.</li> </ul>		Supervision of the implementation of the management actions and the mitigation measures.	Construction Phase.	The cEO and the ECO.	Daily (cEO) and monthly (ECO).	The cEO and ECO should monitor the stockpiling of materials. The ECO should include photographic evidence of the material stockpiles and stockpile areas in the audit reports. The cEO should report any growth of alien vegetation on the stockpiles to the ECO, as well as any signs of erosion or sedimentation which occur as a result of the material stockpiles. The ECO should report on the condition of the material stockpiles in the audit reports and recommend additional mitigation measures and/or remedial actions should these be required.		

#### 5.25 Civil works

**Impact management outcome:** Impact to the environment minimised during civil works to create the substation terrace.

Impact Management Actions	Implementati	on		Monitoring			
	Responsible	Method of	Timeframe for	Responsible	Frequency	Evidence	of
	person	implementation	implementation	person		compliance	
<ul> <li>Where terracing is required, topsoil must be collected and retained for the purpose of re-use later to rehabilitate disturbed areas not covered by yard stone;</li> <li>Areas to be rehabilitated include terrace embankments and areas outside the high voltage yards;</li> <li>Where required, all sloped areas must be stabilised to ensure proper rehabilitation is effected and erosion is controlled;</li> <li>These areas can be stabilised using design structures or vegetation as specified in the design to prevent erosion of embankments. The contract design specifications must be adhered to and implemented strictly;</li> <li>Rehabilitation of the disturbed areas must be managed in accordance with Section 5.35: Landscaping and rehabilitation;</li> <li>All excess spoil generated during terracing activities must be disposed of in an appropriate manner and at a recognised landfill site; and</li> <li>Spoil can however be used for landscaping purposes and must be covered with a layer of 150 mm topsoil for rehabilitation purposes.</li> </ul>	The Contractor.	Compliance with the conditions of the EA and EMPrs.     Implementation of the Erosion Management Plan.     Implementation of the Stormwater Management Plan.     Implementation of the Alien Vegetation Management Plan.     Implementation of the Waste Management Plan.	Construction, Post- construction, and Operational Phases.	The cEO and the ECO.	Daily (cEO) and monthly (ECO).	The cEO and E should monitor site landscaping a rehabilitation again all required conditions. Photographic evidence should provided in the aureports as well as recommendation additional mitigat measures, whenecessary.	the and instired be udit the of

# 5.26 Excavation of foundation, cable trenching and drainage systems

**Impact management outcome:** No environmental degradation occurs as a result of excavation of foundation, cable trenching and drainage systems.

		•		<u> </u>		
Impact Management Actions	Implementati	Monitoring				
	Responsible	Method of	Timeframe for	Responsible	Frequency	Evidence of compliance
	person	implementation	implementation	person		
<ul> <li>All excess spoil generated during foundation excavation must</li> </ul>	The	<ul> <li>Method Statement(s).</li> </ul>	Construction	The cEO and	Daily (cEO)	Copies of the waste
be disposed of in an appropriate manner and at a licensed	Contractor.	• Compliance with the	Phase.	the ECO.	and	disposal certificates
landfill site, if not used for backfilling purposes;		conditions of the EA			monthly	must be submitted to
<ul> <li>Spoil can however be used for landscaping purposes and must</li> </ul>		and EMPrs.			(ECO).	the ECO for inclusion in

be covered with a layer of 150 mm topsoil for rehabilitation purposes;  - Management of equipment for excavation purposes must be undertaken in accordance with <i>Section 5.18: Workshop, equipment maintenance and storage</i> ; and  - Hazardous substances spills from equipment must be managed in accordance with <i>Section 5.17: Hazardous substances</i> .	<ul> <li>Implementation of the Erosion Management Plan.</li> <li>Implementation of the Stormwater Management Plan.</li> <li>Implementation of the</li> </ul>	the audit reports. The ECO should monitor the Contractor's compliance with the relevant conditions and Management Plans.
in accordance with <b>Section 5.17: Hazardous substances</b> .	Waste Management	
	Plan.	

### 5.27 Installation of foundations, cable trenching and drainage systems

Impact management outcome: No environmental degradation occurs during the installation of foundation, cable trenching and drainage system.

Impact Management Actions	Implementati	on		Monitoring							
	Responsible	Method of implementation	Timeframe for	Responsible	Frequency	Evidence of compliance					
	person		implementation	person							
<ul> <li>Batching of cement to be undertaken in accordance</li> </ul>	The	Method Statement(s).	Construction	The cEO and	Daily.	Either the cEO or the ECO					
with Section 5.19: Batching plants; and	Contractor.	• Implementation of the	Phase	the ECO.		should be present during the					
<ul> <li>Residual solid waste must be disposed of in</li> </ul>		Waste Management Plan.				installation of foundations and					
accordance with Section 5.8: Solid waste and		• Implementation of the				cable trenching to ensure that					
hazardous management.		Erosion Management				the management actions are					
		Plan.				implemented and to provide					
		• Implementation of the				photographic evidence for					
		Stormwater Management				inclusion in the audit reports.					
		Plan.									

#### 5.28 Installation of equipment (circuit breakers, current Transformers, Isolators, Insulators, surge arresters, voltage transformers, earth switches)

Impact management outcome: No environmental degradation occurs as a result of installation of equipment. **Impact Management Actions** Implementation Monitoring Responsible Method of implementation Timeframe for Responsible Frequency Evidence of compliance implementation person person Method Statement(s). Daily (cEO) Either the cEO or the Management of dust must be conducted in accordance with The Construction The cEO and ECO should be present Section 5. 20: Dust emissions; the ECO. and Contractor. • Implementation of the Phase monthly during the installation

Hazardous substances; and Plan. photographic eviden	<ul> <li>Residual solid waste must be recycled or disposed of in accordance with Section 5.8: Solid waste and hazardous</li> </ul>	<ul> <li>Implementation of the Erosion Management Plan.</li> <li>Implementation of the Stormwater Management Plan.</li> </ul>	(ECO). of equipment to ensure that the management actions are implemented and to provide photographic evidence for inclusion in the audit reports.
---	--	---	--

# 5.29 Steelwork Assembly and Erection

Impact management outcome: No environmental degradation occurs as a result of steelwork assembly and erection.										
Impact Management Actions	Implementati	on	Monitoring							
	Responsible	Method of implementation	Timeframe for	Responsible	Frequency	Evidence of compliance				
	person		implementation	person						
<ul> <li>During assembly, care must be taken to ensure that no wasted/unused materials are left on site e.g. bolts and nuts</li> <li>Emergency repairs due to breakages of equipment must be managed in accordance with Section 5. 18: Workshop, equipment maintenance and storage and Section 5.16: Emergency procedures.</li> </ul>	The Contractor.	Supervision.     Method Statement(s).     Implementation of the Waste Management Plan.     Implementation of the Emergency Response Action Plan.	Construction Phase	The cEO and the ECO.	Daily (cEO) and monthly (ECO).	Either the cEO or the ECO should be present during the steelwork assembly and erection to ensure that the management actions are implemented and to provide photographic evidence for inclusion in the audit reports.				

# 5.30 Cabling and Stringing

Impact management outcome: No environmental degradation occurs as a result of stringing.									
Impact Management Actions	Implementation Monitoring								
	Responsible	Method of implementation	Timeframe for	Responsible	Frequency	Evidence of compliance			
	person		implementation	person					
<ul> <li>Residual solid waste (off cuts etc.) shall be recycled or</li> </ul>	The	Supervision.	Construction	The cEO and	Daily (cEO)	The cEO should monitor			

	disposed of in accordance with Section 6.8: Solid waste and	Contractor	Method Statement(s).	Phase.	the ECO.	and once-	all cabling and stringing
	hazardous Management;	and the cEO.	• Implementation of the			off (ECO).	and provide feedback on
_	Management of equipment used for installation shall be		Waste Management Plan.				the compliance with the
	conducted in accordance with Section 5.18: Workshop,		• Implementation of the				management actions and
	equipment maintenance and storage;		Emergency Response				the conditions to the ECO
_	Management hazardous substances and any associated		Action Plan.				for inclusion in the audit
	spills shall be conducted in accordance with Section 5.17:						reports.
	Hazardous substances.						

### 5.31 Testing and Commissioning (all equipment testing, earthing system, system integration)

Impact management outcome: No environmental degradation occurs as a result of Testing and Commissioning. **Monitoring Impact Management Actions** Implementation Responsible Method Timeframe for Responsible Frequency Evidence of compliance implementation implementation person person The ECO should inspect the site during testing Residual solid waste must be recycled or The Implementatio Construction The ECO. Once-off. disposed of in accordance with Section 5.8: n of the Waste Phase. and commissioning and provide feedback on the Contractor. Solid waste and hazardous management. compliance with the management actions and Management

the conditions in the audit reports. Photographs should be taken of the equipment and the condition of the site and immediate surrounds.

Plan.

#### 5.32 Socio-economic

Impact management outcome: enhanced socio-economic development.									
Impact Management Actions	Implementation Monitoring								
	Responsible	Method of	Timeframe for	Responsible	Frequency	Evidence of compliance			
	person	implementation	implementation	person					
<ul> <li>Develop and implement communication strategies to facilitate public participation;</li> <li>Develop and implement a collaborative and constructive approach</li> </ul>	The Contractor and the DSS.	Communication and management.	All phases of development.	The cEO and the ECO.	Daily (cEO) and monthly (ECO).	The cEO should compile and maintain an incident and complaints register. This			
to conflict resolution as part of the external stakeholder engagement process;  - Sustain continuous communication and liaison with neighboring owners and residents						register should be submitted to the ECO on a monthly basis. Incidents and complaints should be			

<ul> <li>Create work and training opportunities for local stakeholders; and</li> </ul>		reported to the ECO within
<ul> <li>Where feasible, no workers, with the exception of security</li> </ul>		48 hours and the ECO
personnel, must be permitted to stay over-night on the site. This		should report all incidents
would reduce the risk to local farmers.		to the DSS.

# 5.33 Temporary closure of site

Impact management outcome: Minimise the risk of environmental impact during periods of site closure greater than five days.

Impact Management Actions	Implementation	1		Monitoring		
	Responsible	Method of	Timeframe for	Responsible	Frequency	Evidence of
	person	implementation	implementation	person		compliance
<ul> <li>Bunds must be emptied (where applicable) and need to be undertaken in accordance with the impact management actions included in sections 5.17: Hazardous substances and 5.18: Workshop, equipment maintenance and storage;</li> <li>Hazardous storage areas must be well ventilated;</li> <li>Fire extinguishers must be serviced and accessible. Service records to be filed and audited at last service;</li> <li>Emergency and contact details displayed must be displayed;</li> <li>Security personnel must be briefed and have the facilities to contact or be contacted by relevant management and emergency personnel;</li> <li>Night hazards such as reflectors, lighting, traffic signage etc. must have been checked;</li> <li>Fire hazards identified and the local authority must have been notified of any potential threats e.g. large brush stockpiles, fuels etc.;</li> <li>Structures vulnerable to high winds must be secured;</li> <li>Wind and dust mitigation must be implemented;</li> <li>Cement and materials stores must have been secured;</li> <li>Toilets must have been emptied and secured;</li> <li>Refuse bins must have been emptied and secured.</li> </ul>	The Contractor and the DSS.	Supervision and management.  The implementation of the conditions of this EMPr and all relevant EMPrs.	All phases of development.	The ECO and the DPM.	Whenever temporary site closure occurs.	The ECO should undertake a site inspection prior to the temporary closure of the site. The ECO should include the temporary site closure dates as well as photographic evidence of the condition of the site in the audit reports.

## 5.34 Dismantling of old equipment

Impact management outcome: Impact to the environment to be minimised during the dismantling, storage and disposal of old equipment commissioning.									
Impact Management Actions	Implementation	1	Monitoring	g					
	Responsible	Method of	Timeframe for	Responsible	Frequency	Evidence of			
	person	implementation	implementation	person		compliance			
<ul> <li>All old equipment removed during the project must be stored in such a way as to prevent pollution of the environment;</li> <li>Oil containing equipment must be stored to prevent leaking or be stored on drip trays;</li> <li>All scrap steel must be stacked neatly, and any disused and broken insulators must be stored in containers;</li> <li>Once material has been scrapped and the contract has been placed for removal, the disposal Contractor must ensure that any equipment containing pollution causing substances is dismantled and transported in such a way as to prevent spillage and pollution of the environment;</li> <li>The Contractor must also be equipped to contain and clean up any pollution causing spills; and</li> <li>Disposal of unusable material must be at a licensed waste disposal site.</li> </ul>	Contractor.	The implementation of the Waste Management Plan.	Construction Phase.	The ECO.	Monthly.	Copies of the waste disposal certificates must be submitted to the ECO for inclusion in the audit reports. The ECO should monitor the Contractor's compliance with the Waste Management Plan.			

# 5.35 Landscaping and rehabilitation

Impact management outcome: Areas disturbed during the development phase are returned to a state that approximates the original condition.

Impact Management Actions	Implementation Monitoring					
	Responsible	Method of	Timeframe for	Responsible	Frequency	Evidence of
	person	implementation	implementation	person		compliance
<ul> <li>All areas disturbed by construction activities must be subject to landscaping and rehabilitation; All spoil and waste must be disposed of to a registered waste site;</li> <li>All slopes must be assessed for contouring, and to contour only when the need is identified in accordance with the Conservation of Agricultural</li> </ul>	The Contractor, a suitably qualified Botanical	<ul> <li>Compliance with the conditions of the EA and EMPrs.</li> <li>Implementation of the Erosion</li> </ul>	Construction, Post- construction, and Operational	The cEO and the ECO.	Daily (cEO) and monthly (ECO).	The cEO and ECO should monitor the site landscaping and rehabilitation
Resources Act, No 43 of 1983  - All slopes must be assessed for terracing, and to terrace only when the need is identified in accordance with the Conservation of Agricultural	Specialist, and the DSS.	Management Plan.  • Implementation of the Stormwater	Phases.			against all required conditions.

Resources Act, No 43 of 1983;	Management Plan.	Photographic
<ul> <li>Berms that have been created must have a slope of 1:4 and be replanted</li> </ul>	• Implementation of	evidence should
with indigenous species and grasses that approximates the original	the Alien	be provided in
condition;	Vegetation	the audit reports
<ul> <li>Where new access roads have crossed cultivated farmlands, that lands must</li> </ul>	Management Plan.	as well as the
be rehabilitated by ripping which must be agreed to by the holder of the EA	• Implementation of	recommendation
and the landowners;	the Waste	of additional
<ul> <li>Rehabilitation of access roads outside of farmland;</li> </ul>	Management Plan.	mitigation
<ul> <li>Indigenous species must be used for with species and/grasses to where it</li> </ul>		measures, where
compliments or approximates the original condition;		necessary.
<ul> <li>Stockpiled topsoil must be used for rehabilitation (refer to Section 5.24:</li> </ul>		
Stockpiling and stockpiled areas);		
<ul> <li>Stockpiled topsoil must be evenly spread so as to facilitate seeding and</li> </ul>		
minimise loss of soil due to erosion;		
<ul> <li>Before placing topsoil, all visible weeds from the placement area and from</li> </ul>		
the topsoil must be removed;		
<ul> <li>Subsoil must be ripped before topsoil is placed;</li> </ul>		
<ul> <li>The rehabilitation must be timed so that rehabilitation can take place at the</li> </ul>		
optimal time for vegetation establishment;		
<ul> <li>Where impacted through construction related activity, all sloped areas must</li> </ul>		
be stabilised to ensure proper rehabilitation is effected and erosion is		
controlled;		
<ul> <li>Sloped areas stabilised using design structures or vegetation as specified in</li> </ul>		
the design to prevent erosion of embankments. The contract design		
specifications must be adhered to and implemented strictly;		
<ul> <li>Spoil can be used for backfilling or landscaping as long as it is covered by a</li> </ul>		
minimum of 150 mm of topsoil.		
<ul> <li>Where required, re-vegetation including hydro-seeding can be enhanced</li> </ul>		
using a vegetation seed mixture as described below. A mixture of seed can		
be used provided the mixture is carefully selected to ensure the following:		
a) Annual and perennial plants are chosen;		
b) Pioneer species are included;		
c) Species chosen must be indigenous to the area with the seeds used		
coming from the area;		
d) Root systems must have a binding effect on the soil;		
e) The final product must not cause an ecological imbalance in the area		

#### 6 ACCESS TO THE GENERIC EMPr

Once completed and signed, to allow the public access to the generic EMPr, the holder of the EA must make the EMPr available to the public in accordance with the requirements of Regulation 26(h) of the EIA Regulations.

#### **PART B: SECTION 2**

#### 7 SITE SPECIFIC INFORMATION AND DECLARATION

#### 7.1 Sub-section 1: contact details and description of the project

#### 7.1.1 Details of the applicant:

Name of applicant: Soutrivier South Wind Energy Facility RF (Pty) Ltd.

Tel No: +27 (0)66 307 3804

Fax No: N/A

Postal Address: PO BOX 762, Wilderness, 6560

Physical Address: Mountain Forest Farm, Erf 384, Hoekwil, 6538

#### 7.1.2 Details and expertise of the EAP:

Name of environmental consultancy: Coastal and Environmental Services (Pty) Ltd. (t/a "CES")

Name of EAP: Dr Alan Carter

Assisting EAP: Mrs Caroline Beer (née Evans)

Tel No: +27 (0)43 726 7809

Fax No: **+27 (0)86 410 7822** 

E-mail address: a.carter@cesnet.co.za | c.evans@cesnet.co.za

Expertise of the EAP (Curriculum Vitae included): Yes, please see Appendix 2.

# 7.1.3 Project name: Proposed Soutrivier South Wind Energy Facility (WEF), Ubuntu Municipality, Northern Cape Province (DFFE Reference Number 14/12/16/3/3/2/2189).

#### 7.1.4 Description of the project:

Soutrivier South Wind Energy Facility RF (Pty) Ltd., a subsidiary of WKN-Windcurrent SA (Pty) Ltd. plans to develop, construct and operate a Wind Energy Facility (WEF) approximately 30km southwest of Victoria West in the Northern Cape Province. The project site is situated in the Ubuntu Local Municipality (LM) which forms part of the Pixley ka Seme District Municipality (DM).

The proposed Soutrivier South Wind Energy Facility (WEF) will consist of up to 35 turbines, with a total facility output of up to 270MW. The WEF will also include a powerline and switching station in order to connect the WEF to the existing Eskom Substation (this will be applied for in a separate environmental application). The WEF will also include a Battery Energy Storage System (BESS), temporary and permanent laydown areas, an IPP Substation (SS), a Collector Substation, a Concrete Tower Manufacturing Facility (CTMF), access roads and a construction compound (CC) area. The construction footprint of the proposed WEF will be up to 142ha (inclusive of roads), rehabilitated to an operational footprint of up to 93ha (inclusive of roads).

- The summary, the proposed Soutrivier South WEF will include:

- The proposed WEF will include turbines with a hub height of up to 200m, a rotor diameter of up to 240 m, blade length of up to 120m, and a total tip height of up to 320m;
- Permanent laydown areas adjacent to each wind turbine (up to 3 000 m²);
- Temporary laydown areas adjacent to each wind turbine (up to 3 000 m²);
- Foundations (up to 900 m²) for each wind turbine;
- ▲ IPP Substation (SS) of up to 3ha (inclusive of a 33/132kV SS, offices and parking and a permanent SS laydown area);
- Collector Substation (SS) of up to 10ha with a LILO of 132/400kV;
- ▲ Temporary laydown area, CTMF and CC of up to 10ha;
- ▲ BESS of up to 10ha (temporary laydown area, CTMF and CC area will be converted to the BESS facility post-construction phase);
- Medium voltage cabling between turbines and the switching stations, to be laid underground where technically feasible; and
- Internal access roads of up 35km constructed at up to 14m wide (construction phase), rehabilitated to 8m wide (operational phase). Existing roads will be used as far as possible. However, where required, internal access roads will be constructed between the turbines.

CES has been appointed by WKN-Windcurrent SA (Pty) Ltd. as the Environmental Assessment Practitioner (EAP) to conduct the necessary EIA Process for the project in terms of the National Environmental Management Act (NEMA, Act No. 107 of 1998 and subsequent amendments) EIA Regulations (2014 and subsequent 2017 amendments).

WEF DESIGN SPECIFICATIONS		
Number of turbines	Up to 35	
Power output per turbine	Unspecified	
Facility output	Up to 270 MW	
Turbine hub height	Up to 200 m	
Turbine rotor diameter	Up to 240 m	
Turbine blade length	Up to 120 m	
Turbine tip height	Up to 320 m	
Turbine road width	14m to be rehabilitated to 8m	
BESS Technology	Solid State (Li-lon) or REDOX-Flow (High level risk assessment for both) – 10 ha / 2700 MWh	

FACILITY COMPONENT	CONSTRUCTION FOOTPRINT	FINAL FOOTPRINT AFTER REHABILITATION
Permanent Laydown Area	TOTAL 3000 m <sup>2</sup> x 35 turbines = 105 000 m <sup>2</sup> which equates to 10.5 <b>ha</b>	TOTAL 3000 m <sup>2</sup> x 35 turbines = 105 000 m <sup>2</sup> which equates to 10.5 <b>ha</b>
Temporary Laydown Area	TOTAL 3000 m <sup>2</sup> x 35 turbines = 105 000 m <sup>2</sup> which equates to 10.5 <b>ha</b>	TOTAL  0 m² x 35 turbines = 0m²  which equates to 0 ha
Turbine Foundation	TOTAL Up to 900m <sup>2</sup> x 35 turbines = 31 500 m <sup>2</sup> which equates to <b>3.15 ha</b>	TOTAL Up to 900m <sup>2</sup> x 35 turbines = 31 500 m <sup>2</sup> which equates to <b>3.15 ha</b>
WEF Substation	33/132kV Substation – 1.5ha Offices and parking – 0.5ha	33/132kV Substation – 1.5ha Offices and parking – 0.5ha

FACILITY	<u>CONSTRUCTION</u>	FINAL FOOTPRINT AFTER
COMPONENT	FOOTPRINT	REHABILITATION
	Permanent Laydown – 1ha	Permanent Laydown – 1ha
BESS	TOTAL	TOTAL
BE33	10ha / 2700MWh	10ha / 2700MWh
	10 ha clearance includes	10 ha clearance includes
Temporary Laydown Area,	Temporary laydown	Temporary laydown
Concrete Tower Manufacturing	Construction compound	Construction compound
Facility and Construction	Concrete batching plant	Concrete batching plant
Compound	Crusher plant	Crusher plant
Compound	All to become area cleared for BESS	All to become area cleared for BESS
	(above) afterwards.	(above) afterwards.
Collector Substation	10ha	10ha
New Internal Access Roads (14 m	TOTAL	TOTAL
construction, rehabilitated to 8 m	35 000 m x 14m = 490 000 m <sup>2</sup>	35 000 m x 8m = 280 000 m <sup>2</sup>
during operation)	which equates to 49.0 ha	which equates to 28.0 ha
Upgraded Existing Internal Access	TOTAL	TOTAL
Roads	35 000 m x 14m = 490 000 m <sup>2</sup>	35 000 m x 8m = 280 000 m <sup>2</sup>
Roads	which equates to 49.0 ha	which equates to 28.0 ha
	145.15 ha of clearing needed for	92.65 ha of clearing remaining
TOTAL FOOTPRINT:	the <u>construction phase</u> of the	during the post-construction
	development of the proposed	operational phase (after
	Soutrivier South WEF	rehabilitation) of the proposed
		Soutrivier South WEF

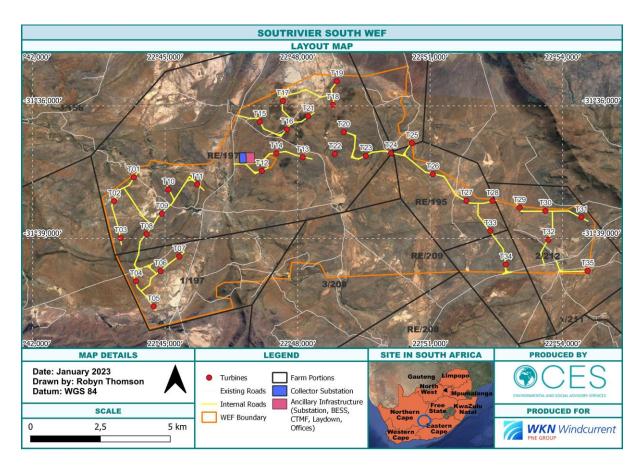


Figure 1: Layout Map of the Proposed Soutrivier South WEF Development.

#### 7.1.5 Project location:

**Table 2: Details of Soutrivier South WEF Properties.** 

WEF: Soutrivier South		
SG DIGIT NUMBER	FARM NUMBER/PORTION	AREA (HA)
C0800000000020900000	RE/209	910
C08000000000020800002	3/208	3090
C0800000000019700001	1/197	1719
C0800000000019700000	RE/197 (also SR Central)	6896
C0800000000015800006	6/158 (also SR Central and SR North)	4188
C0800000000021200002	2/212	1762
C0800000000019600000	RE/196	205
	TOTAL	18770

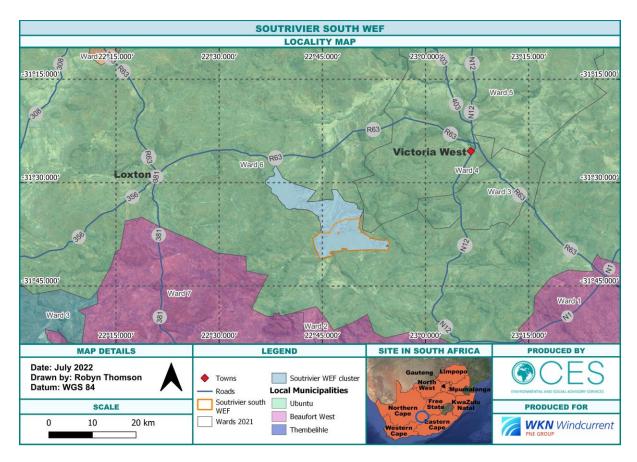


Figure 2: Locality Map of the Proposed Soutrivier South WEF development.

#### 7.2 Sub-section 2: Development footprint site map

This sub-section must include a map of the site sensitivity overlaid with the preliminary infrastructure layout. The sensitivity map must be prepared from the national web based environmental screening tool, when available for compulsory use at: <a href="https://screening.environment.gov.za/screeningtool">https://screening.environment.gov.za/screeningtool</a>. The sensitivity map shall identify the nature of each sensitive feature e.g. threatened plant species, archaeological site, etc. Sensitivity maps shall identify features both within the planned working area and any known sensitive features within 50 m from the development footprint.

Please see Appendix 3 for the National Screening Tool Report Maps of the proposed WEF.	

#### 7.3 Sub-section 3: Declaration

The proponent/applicant or holder of the EA affirms that he/she will abide and comply with the prescribed impact management outcomes and impact management actions as stipulated in part B: section 1 of the generic EMPr and have the understanding that the impact management outcomes and impact management actions are legally binding. The proponent/applicant or holder of the EA affirms that he/she will provide written notice to the CA 14 day prior to the date on which the activity will commence of commencement of construction to facilitate compliance inspections.

Signature Proponent/applicant/ holder of EA	
Date:	

#### 7.4 Sub-section 4: amendments to site specific information (Part B; section 2)

Should the EA be transferred to a new holder, <u>Part B: Section 2</u> must be completed by the new holder and submitted with the application for an amendment of the EA in terms of Regulations 29 or 31 of the EIA Regulations, whichever applies. The information submitted for an amendment to an environmental authorisation will be considered to be incomplete should a signed copy of <u>Part B: Section 2</u> not be submitted. Once approved, <u>Part B: Section 2</u> forms part of the EMPr for the development and the EMPr becomes legally binding to the new EA holder.

#### 8 SITE SPECIFIC ENVIRONMENTAL ATTRIBUTES

If any specific environmental sensitivities/attributes are present on the site which require more specific impact management outcomes and actions, not included in the pre-approved generic EMPr template, to manage impacts, those impact management outcomes and impact management actions must be included in this section. These specific management controls must be referenced spatially, and must include impact management outcomes and impact management actions. The management controls including impact management outcomes and impact management actions must be presented in the format of the pre-approved generic EMPr template. This applies only to additional impact management outcomes and impact management actions that are necessary.

If <u>Part C</u> is applicable to the development as authorised in the EA, it is required to be submitted to the CA together with the BAR or EIAR, for consideration of, and decision on, the application for EA. The information in this section must be prepared by an EAP and the name and expertise of the EAP, including the curriculum vitae are to be included. Once approved, <u>Part C</u> forms part of the EMPr for the site and is legally binding.

This section will **not be required** should the site contain no specific environmental sensitivities or attributes.

**APPENDIX 1: METHOD STATEMENTS** To be prepared by the contractor prior to commencement of the activity. The method statements are **not**  $\label{eq:capacity} \textbf{required} \text{ to be submitted to the CA}.$ 

## APPENDIX 2: CURRICULUM VITAE OF THE EAP AND ENVIRONMENTAL TEAM

- Dr Alan Carter (CES, Executive Consultant) EAP, Project Leader and Report Reviewer
- Ms Caroline Evans (CES, Principal Consultant) *Project Manager and Lead Author*
- Ms Sage Wansell (CES, Consultant) Generic EMPr co-author



# EMPLOYMENT EXPERIENCE

- January 2001 Present: Executive Director (Coastal & Environmental Services, East London, South Africa)
- January 1999 December 2001: Manager (Arthur Andersen LLP, Public Accounting Firm, Chicago, Illinois USA)
- December 1996 December 1998: Senior Accountant/Auditor (Ernst & Young LLP, Public Accounting Firm, Austin, Texas, USA).)
- January 1994 December 1996: Senior Accountant/Auditor (Ernst & Young, Charteris & Barnes, Chartered Accountants, East London, South Africa)
- July 1991 December 1994: Associate Consultant (Coastal & Environmental Services, East London, South Africa)
- March 1989 June 1990: Data Investigator (London Stock Exchange, London, England, United Kingdom)

### ACADEMIC QUALIFICATIONS

- Ph.D. Plant Science (Marine) Rhodes University 1987
- B. Compt. Hons. Accounting Science University of South Africa 1997
- B. Com. Financial Accounting Rhodes University 1995
- B.Sc. Hons. Plant Science Rhodes University 1983
- B.Sc. Plant Science & Zoology Rhodes University 1982

#### **COURSES**

- Environmental Management Systems Lead Auditor Training Course American National Standards Institute and British Standards Institute (2000) .
- > ISO 14001:2015 Implementing Changes British Standards Institute (2015)
- Numerous other workshops and training courses.

# CONSULTING EXPERIENCE

## **Environmental Impact Assessment**

- Managed numerous environmental impact assessment (EIA) projects (estimated at over 200 EIAs) and prepared EIA reports in terms of relevant EIA legislation and regulations (including World Bank and IFC Standards) for development proposals including: bulk water and waste water, roads, electrical, mining, ports, aquaculture, renewable energy (over 20 solar facilities and over 20 wind farms), industrial processes, housing developments, golf estates and resorts, etc. (2002 present).
- Projects have also included preparation of applications in terms of other statutory requirements, such as water-use and mining licence /permit applications.
- Assisted City of Johannesburg in the process to proclaim four nature reserves in terms of relevant legislation (2015-2016).

#### Feasibility and Pre-feasibility Assessments

- Managed projects to develop pre-feasibility and feasibility assessments for various projects, including various tourism developments, aquaculture, infrastructure projects, etc.
- Managed project for the East London Industrial Development Zone (ELIDZ) to develop a Conceptual Framework for a Mariculture Zone within the ELIDZ (2009).
- Managed the following aquaculture feasibility studies:
  - Mariculture Zone at Qoloha on the South African Wild Coast (2013).
  - Mariculture Zone within the Coega Industrial Development Zone (2014).
  - o Aquaponics Zone within the Coega Industrial Development Zone (2017).
  - o Finfish cage farming within the Port of Richards Bay (2019).

Coastal & Environmental Services

2022

Page 2 of 7



- Multispecies aquaculture hatchery and demonstration facility in the Eastern Cape Province (2019).
- Managed project to determine the financial feasibility of various proposed tourism developments for the Kouga Development Agency in the Eastern Cape Province (2006)
- Contributed significantly to a study to determine the financial and environmental feasibility of three proposed tourism development projects at Coffee Bay on the Wild Coast (2004).

#### **Strategic Environmental Assessment**

- Managed Strategic Environmental Assessment (SEA) project toward the development of a Biofuel Industry in the Eastern Cape Province of South Africa (2014-2016)
- Managed Strategic Environmental Assessment (SEA) projects for two South African ports (2006 – 2007).
- Managed Strategic Environmental Assessment (SEA) projects for five (5) local municipalities in the Eastern Cape as part of the municipal Spatial Development Framework plans (2004 – 2005).
- Involved in the financial assessment of various land-use options and carbon credit potential as part of a larger Strategic Environmental Assessment (SEA) for assessing forestry potential in Water Catchment Area 12 in the Eastern Cape of South Africa (2006).

#### Climate change, emissions trading and renewable energy

- Provided specialist peer review services for National Department of Environmental Affairs relating to climate change impact assessments for large infrastructure projects (2017-2018).
- Conducted climate change impact assessment for a proposed coal-fired power station in Africa (2017-2018).
- Participated in the development of a web-based Monitoring & Evaluation (M&E) system for climate change Mitigation and Adaptation in South Africa for National Department of Environmental Affairs (DEA) (2015-2016.
- Managed project to develop a Climate Change Strategy for Buffalo City Metro Municipality (2013).
- Managed projects to develop climate change strategies for two district municipalities in the Eastern Cape Province (2011).
- Conducted specialist carbon stock and greenhouse gas emissions impact and life cycle assessment as part of the Environmental, Social and Health Impact Assessment for a proposed sugarcane to ethanol project in Sierra Leone (2009 2010) and a proposed Jatropha bio-diesel project in Mozambique (2009 2010).
- Managed project to develop the Eastern Cape Province Climate Change Strategy (2010).
- Managed project to develop a Transnet National Ports Authority Climate Change Risk Strategy (2009).
- Participated in a project to develop a Renewable Energy roadmap for the East London Industrial Development Zone (ELIDZ) (2013).
- Participated in a project for the East London Industrial Development Zone (ELIDZ) and Eastern Cape Government to prepare a Renewable Energy Strategy (2009).
- Contributed to the development of Arthur Andersen LLP's International Climate Change and Emissions Trading Services (2001).
- Conducted carbon credit (Clean Development Mechanism CDM) feasibility assessment for a variety of renewable energy projects ranging from biogas to solar PV.

Coastal & Environmental Services

2022

Page 3 of 7



Participated in the preparation of CDM applications for two solar PV projects in the Eastern Cape.

#### **Waste Management**

- Managed project to develop Integrated Waste Management Plans for six local municipalities on behalf of the Sarah Baartman District Municipality in the Eastern Cape Province (2016).
- Managed project to develop Integrated Waste Management Plans for four local municipalities on behalf of Alfred Nzo District Municipality in the Eastern Cape Province (2015)
- Managed project to develop Integrated Waste Management Plans for eight local municipalities on behalf of Chris Hani District Municipality in the Eastern Cape Province (2011).
- Managed a project to develop a zero-waste strategy for a community development in the Eastern Cape Province (2010).
- Managed waste management status quo analysis for a District Municipality in the Eastern Cape Province (2003).
- For three consecutive years, managed elements of the evaluation of the environmental financial reserves of the three largest solid waste companies (Waste Management, Inc., Republic Services, Inc., Allied Waste, Inc.) and number of smaller waste companies in the USA as part of the annual financial audit process for SEC reporting purposes. Ensured compliance with RCRA and CERCLA environmental regulations.
- Managed elements of the evaluation of the environmental financial reserves of the largest hazardous waste company in the USA (Safety-Kleen, Inc.), as part of the audit process for SEC reporting purposes. Ensured compliance with RCRA and CERCLA environmental regulations.

#### **Environmental auditing and compliance**

- Conducted environmental legal compliance audit for various large Transnet Freight Rail facilities (2018).
- Lead auditor for numerous Environmental Control Officer (ECO) projects, including construction of wind and solar farms, road infrastructure, bulk water and sewage infrastructure, port infrastructure, cemeteries, etc.
- Participated in numerous ISO14001 Environmental Management System (EMS) audits for large South African corporations including SAPPI, BHP Billiton, SAB Miller, Western Platinum Refinery, Dorbyl Group and others (2002 – present).
- Reviewed the SHE data reporting system of International Paper, Inc. (IP) for three successive years as part of the verification of the IP SHE Annual Report, which included environmental assessments of 12 IP pulp and paper mills located throughout the USA.

#### **Environmental Due Diligence and Business Risk**

- Participated in project on behalf of the CDC Group (UK) to conduct a due diligence on the ESG systems and mechanisms in place for an agro-industry investment entity with considerable agricultural investments throughout Africa (2021).
- Conducted environmental due diligence projects on behalf of the German Development Bank for a forestry pulp and paper operation in Swaziland (2010) and for a large diversified South African agricultural/agro-processing company (2011).
- Managed project for the Transnet National Ports Authority to identify the environmental risks and liabilities associated with the operations of the Port of Durban



- as part of a broader National initiative to assess business and financial risks relating to environmental management (2006).
- Conducted sustainability and cost/benefit analysis of various waste water treatment options (including a marine pipeline at Hood Point) for the West Bank of East London (2004).
- Conducted analysis of permit fees and application processing costs for off-road vehicle use on the South African coastline for the Department of Environmental Affairs and Tourism, Marine & Coastal Management (2003).
- Involved in the determination of the historical cost element of environmental remediation insurance claims for a number of multinational companies, including Dow Chemicals, Inc. and International Paper, Inc.
- Evaluated the environmental budgeting process of the US Army and provided best practice guidance for improving the process.

#### **Policy and Guidelines**

- Managed project to develop an Estuarine Management Plan for the Quinera Estuary for the Eastern Cape Department of Economic Development, Environmental Affairs and Tourism (2021).
- Development of Administration / Application Fee Structure for the Reclamation of Land, Coastal Use Permits, Coastal Waters Discharge Permits, Dumping of Waste at Sea, Off-Road Vehicle Regulations Promulgated in Terms of the National Environmental Management Act: Integrated Coastal Management Act (Act No. 24 Of 2008) (2017).
- Managed project to develop an Estuarine Management Plan for the Buffalo River Estuary for the National Department of Environmental Affairs (2017).
- Managed project to develop a Coastal Management Programme for Amathole District Municipality, Eastern Cape (2015 – 2016).
- Managed project to develop a sustainability diagnostic report as part of the development of the Eastern Cape Development Plan and Vision 2030 (2013).
- Managed project for the Department of Environmental Affairs and Tourism, Marine & Coastal Management to determine the cost implications associated with the implementation of the Integrated Coastal Management Act (2007).
- Managed project to develop a Conservation Plan and Municipal Open Space System (MOSS) for Buffalo City Municipality (2007)
- Managed project to develop a Sanitation Policy and Strategy for Buffalo City Municipality, Eastern Cape (2004 – 2006).
- Managed project to develop an Integrated Environmental Management Plan and Integrated Coastal Zone Management Plan for Buffalo City Municipality, Eastern Cape (2004 – 2005).
- Managed projects to develop and implement an Environmental Management System (EMS) for the Chris Hani and Joe Gqabi (formerly Ukhahlamba) District Municipalities in the Eastern Cape generally in line with ISO14001 EMS standards (2004 2005).
- Managed project to develop a State of the Environment Report and Environmental Implementation Plans for Amathole, Chris Hani, OR Tambo and Joe Gqabi District Municipalities in the Eastern Cape Province (2005 – 20010).
- Conducted analysis of permit fees and application processing costs for off-road vehicle use on the South African coastline for the Department of Environmental Affairs and Tourism, Marine & Coastal Management (2003).

#### **Environmental & Social Management Systems**



- Managed project to develop Environmental & Social Management Systems (ESMS) in line with IFC Performance Standards for an agricultural equipment supplier in Malawi on behalf of Norfund (2021).
- Managed projects to develop Environmental Management Systems (EMS) in line with ISO14001 EMS Standard for a South African water utility (2019).
- Managed projects to develop Environmental & Social Management Systems (ESMS) in line with IFC Performance Standards for four (4) wind farms in South Africa (2015-2018).
- Managed project to develop an Environmental & Social Management System (ESMS) in line with IFC Performance Standards for a telecoms company in Zimbabwe on behalf of the German Development Bank (2013).
- Conducted Environmental Management System (EMS) reviews for a number of large US corporations, including Gulfstream Aerospace Corporation.

#### **Public financial accounting**

- While with Ernst & Young LLP, (USA), functioned as lead financial auditor for various public and private companies, mostly in the technology business segment of up to \$200 million in annual sales. Client experience included assistance in a \$100 million debt offering, a \$100 million IPO and SEC annual and quarterly reporting requirements.
- Completed three years of articles (training contract) in fulfilment of the certification requirements of the South African Institute of Chartered Accountants which included auditing, accounting and preparation of tax returns for many small to medium sized commercial entities.

#### **Refereed Publications**

- Carter, A.R. 1985. Reproductive morphology and phenology, and culture studies of Gelidium pristoides (Rhodophyta) from Port Alfred in South Africa. Botanica Marina 28: 303-311.
- Carter, A.R. 1993. Chromosome observations relating to bispore production in Gelidium pristoides (Gelidiales, Rhodophyta). Botanica Marina 36: 253-256.
- Carter, A.R. and R.J. Anderson. 1985. Regrowth after experimental harvesting of the agarophyte *Gelidium pristoides* (Gelidiales: Rhodophyta) in the eastern Cape Province. South African Journal of Marine Science 3: 111-118.
- Carter, A.R. and R.J. Anderson. 1986. Seasonal growth and agar contents in *Gelidium pristoides* (Gelidiales, Rhodophyta) from Port Alfred, South Africa. Botanica Marina 29: 117, 122.
- Carter, A.R. and R.H. Simons.1987. Regrowth and production capacity of Gelidium pristoides (Gelidiales, Rhodophyta) under various harvesting regimes at Port Alfred, South Africa. Botanica Marina 30: 227-231.
- Carter, A.R. and R.J. Anderson. 1991. Biological and physical factors controlling the spatial distribution of the intertidal alga *Gelidium pristoides* in the eastern Cape Province, South Africa. Journal of the Marine Biological Association of the United Kingdom 71: 555-568.

**PUBLICATIONS** 

#### **Published reports**

- Water Research Commission. 2006. Profiling Estuary Management in Integrated Development Planning in South Africa with Particular Reference to the Eastern Cape. Project No. K5/1485.
- Turpie J., N. Sihlophe, A. Carter, T. Maswime and S. Hosking. 2006. Maximising the socioeconomic benefits of estuaries through integrated planning and management: A

**Coastal & Environmental Services** 

2022

Page 6 of 7



rationale and protocol for incorporating and enhancing estuary values in planning and management. Un-published Water Research Commission Report No. K5/1485

#### **Conference Proceedings**

- ➤ Carter, A.R. 2002. Climate change and emission inventories in South Africa. Invited plenary paper at the 5th International System Auditors Convention, Pretoria. Held under the auspices of the South African Auditor & Training Certification Association Conference (SAATCA).
- Carter, A.R. 2003. Accounting for environmental closure costs and remediation liabilities in the South African mining industry. Proceedings of the Mining and Sustainable Development Conference. Chamber of Mines of South Africa, Vol. 2: 6B1-5
- Carter, A.R. and S. Fergus. 2004. Sustainability analysis of wastewater treatment options on the West Bank of East London, Buffalo City. Proceedings of the Annual National Conference of the International Association for Impact Assessment, South African Affiliate: Pages 295-301.
- Carter, A., L. Greyling, M. Parramon and K. Whittington-Jones. 2007. A methodology for assessing the risk of incurring environmental costs associated with port activities. Proceedings of the 1st Global Conference of the Environmental Management Accounting Network.
- Hawley, GL, AR McMaster and AR Carter. 2009. Carbon, carbon stock and life-cycle assessment in assessing cumulative climate change impacts in the environmental impact process. Proceedings of the Annual National Conference of the International Association for Impact Assessment, South African Affiliate.
- Hawley, GL, AR McMaster and AR Carter. 2010. The Environmental and Social Impact Assessment and associated issues and challenges. African, Caribbean and Pacific Group of States (ACP), Science and Technology Programme, Sustainable Crop Biofuels in Africa.
- Carter, AR. 2011. A case study in the use of Life Cycle Assessment (LCA) in the assessment of greenhouse gas impacts and emissions in biofuel projects. 2nd Environmental Management Accounting Network- Africa Conference on Sustainability Accounting for Emerging Economies. Abstracts: Pages 69-70.

#### CERTIFICATION

I, the undersigned, certify that to the best of my knowledge and belief, this CV correctly describes me, my qualifications, and my experience. I understand that any wilful misstatement described herein may lead to my disqualification or dismissal, if engaged.

ALAN ROBERT CARTER

Date: 28 January 2022

#### **CAROLINE ANN EVANS**

#### Curriculum Vitae



#### CONTACT DETAILS

Name of Company CES – Environmental and Social Advisory Services

**Designation** Grahamstown Branch

Profession Principal Environmental Consultant

Consulting Manager

Years with firm 9 Years

 E-mail
 c.evans@cesnet.co.za

 Office number
 +27 (0)46 622 2364

Nationality South African

Professional Body SACNASP, South African Council for Natural Scientific Profession,

Professional (pending)

IAIA

Key areas of expertise > Project Management

Renewable Energy

Agriculture

## PROFILE

#### Ms Caroline Evans

Ms Caroline Evans is a Principal Environmental Consultant based in the Grahamstown branch. She holds a BSc degree in Zoology and Environmental Science (with distinction) and a BSc Honours degree in Environmental Science (with distinction), both from Rhodes University. Caroline has completed accredited courses in environmental impact assessments and wetland assessments.

Caroline's primary focuses include Project Management and the general Environmental Impact Assessment Process, particularly in the Renewable Energy and Agricultural fields. Examples of fields in which Caroline was the project manager and lead report writer include Wind Energy Facilities (WEFs) and the associated infrastructure (BESS, OHL and other ancillary infrastructure), Solar PV and Agricultural Developments. Her experience with wind energy facilities and associated infrastructure includes the project management and report writing for the Umsobomvu WEF, Coleskop WEF, Dassiesridge WEF, Scarlet Ibis WEF, Albany WEF, Haga Haga WEF, Grahamstown WEF, Kleinsee WEF, Waaihoek WEF and the Great Kei WEF.

Caroline is well versed in South African policy and legislation relating to development, particularly in the Eastern Cape Province. In addition, Caroline's project management experience has helped her gain knowledge and experience in the technical and financial management and coordination of large specialist teams, competent authority and stakeholder engagement, and client liaison. Caroline has a strong focus on renewable energy and South African policy and legislation related to development.

Coastal & Environmental Services

2022

Page 1 of 4



# EMPLOYMENT EXPERIENCE

#### Coastal and Environmental Services, Principal Environmental Consultant

August 2020 - present

- Project Management
- Renewable Energy Consultant
- Agricultural Consultant

#### EOH Coastal and Environmental Services, Senior Environmental Consultant

August 2016 - July 2020

- Project Management
- Renewable Energy Consultant
- Wetland Specialist

#### EOH Coastal and Environmental Services, Environmental Consultant

November 2013 - July 2016

#### Rhodes University, Department of Environmental Science, Graduate Assistant

January 2010 - January 2012

# ACADEMIC QUALIFICATIONS

#### Rhodes University, Eastern Cape, South Africa

B.Sc. Honours Environmental Science (with distinction) 2011

#### Rhodes University, Eastern Cape, South Africa

B.Sc. Zoology & Environmental Science (with distinction) 2007-2010

# Courses

Rhodes University, Eastern Cape

"Tools for Wetland Assessment" 2010 (with distinction)

- Rhodes University, Eastern Cape
  - "Urban Ecology" 2010 (with distinction)
- Rhodes University, Eastern Cape

"Post Graduate Statistics" 2010 (with distinction)

Rhodes University, Eastern Cape

"Environmental Impact Assessment" 2013 (with distinction)

 Gordon Institute of Business Science, University of Pretoria "Business and Management Development" 2021 (with distinction)

# CONSULTING EXPERIENCE

#### **ENVIRONMENTAL IMPACT ASSESSMENTS:**

- Project: Albany Wind Energy Facility (Grahamstown, EC)
   Role: Project Manager and Report Production
- Project: Umsobomvu Wind Energy Facility (Middelburg, EC / Noupoort, NC) Role: Project Manager and Report Production

**Coastal & Environmental Services** 

2022

Page 2 of 4



- Project: Waainek Wind Energy Facility Post-Construction Bird and Bat Monitoring (Grahamstown, EC)
  - Role: Project Manager and Report Production
- Project: Dassiesridge Wind Energy Facility (Uitenhage, EC) Role: Project Manager and Report Production
- Project: Waaihoek Wind Energy Facility (Utrecht, KZN) Role: Project Manager and Report Production
- Project: Waaihoek Wind Energy Facility (Utrecht, KZN) Role: Project Manager and Report Production
- Project: Great Kei Wind Energy Facility (Komga, EC) Role: Assistant Project Manager and Report Production
- Project: Doorndraai Citrus Plantation (Cookhouse, EC) Role: Project Manager and Report Production
- Project: Fishwater Flats WWTW Biogas (Port Elizabeth, EC) Role: Report Production
- Project: Olivewood Golf and Residential Estate (Chintsa, EC) Role: Report Production

### BASIC ASSESSMENTS:

- Project: Albany Powerline (Grahamstown, EC) Role: Project Manager and Report Production
- Project: Scarlet Ibis Wind Energy Facility (NMBM, EC) Role: Project Manager and Report Production
- Project: Grey Jade Waterfall Feedlot Biogas (Berlin, EC) Role: Project Manager and Report Production
- Project: Black Lite Solar 5MW PV (Berlin, EC) Role: Project Manager and Report Production
- Project: Sitrusrand Kirkwood Citrus (Kirkwood, EC) Role: Project Manager
- Project: Kareekrans Middleton Pivot (Middleton, EC) Role: Project Manager
- Project: Uitsig Boerdery Kirkwood Citrus (Kirkwood, EC) Role: Project Manager

#### OTHER REPORTS:

Project: Eastern Cape Biofuels Strategic Environmental Assessment (EC)

**Coastal & Environmental Services** 

2022

Page 3 of 4



Role: Report Production

- Project: Coega Industrial Development Zone (EC) Role: Report Production
- Project: Umsobomvu WEF EA Amendments (EC & NC) Role: Project Manager and Report Production
- Project: Dassiesridge WEF EA Amendments (EC) Role: Project Manager and Report Production
- Project: Great Kei WEF EA Amendments (EC) Role: Project Manager and Report Production
- Project: Ukomeleza WEF EA Amendments (EC) Role: Project Manager and Report Production
- Project: Motherwell WEF EA Amendments (EC) Role: Project Manager and Report Production
- Project: Golden Valley II WEF EA Amendments (EC) Role: Project Manager and Report Production
- Project: Peddie WEF and PV EA Amendments (EC) Role: Project Manager and Report Production
- Project: Nqamakwe WEF and PV EA Amendments (EC) Role: Project Manager and Report Production
- Project: Thomas River Renewable Energy Facility EA Amendments (EC) Role: Project Manager and Report Production
- Project: Qunu WEF and PV EA Amendments (EC) Role: Project Manager and Report Production

#### CERTIFICATION

I, the undersigned, certify that to the best of my knowledge and belief, this CV correctly describes me, my qualifications, and my experience. I understand that any wilful misstatement described herein may lead to my disqualification or dismissal, if engaged.

CAROLINE ANN EVANS

Date: 13<sup>th</sup> of July 2022



# CONTACT DETAILS

Name of Company CES – Environmental and Social Advisory Services

Designation Environmental Consultant Grade 2 - East London branch of CES

Profession Environmental Consultant

Years with firm Current

E-mail sage.wansell@cesnet.co.za

Office number +27 (0) 43 726-7809

Mobile +27 (0) 61 431-9114

Nationality South African

Professional Body > SACNASP: Candidate Natural Scientist

IAIAsa (International Association for Impact Assessment South Africa)

Key areas of expertise 

Environmental Impact Assessment

Environmental Management

Botanical Science

## PROFILE

Sage holds a Master of Science degree in Botany and has gained experience in field and laboratory work by researching invasive aquatic species in South Africa during that time. Her research focused on the ecology, spread and management strategies of an invasive wetland species called pickerelweed. Apart from invasion biology research, Sage has a BSc Honours degree in Biotechnology. She investigated the biochemical characterization of a sleeping sickness parasite in sub-Saharan countries to contribute to fighting the disease. Her biotechnology, botany and microbiology background also provide an understanding of wastewater management, indigenous biodiversity and water quality.



# EMPLOYMENT Experience

- Environmental Consultant Coastal and Environmental Services (2022 current)
- Small Business Start-Up & Entrepreneur: Simply Sage South Africa event management, designer woodwork, wedding planning & floristry 2020-2021
- Event management and assistant coordinator at Plan A 2020-2021
- > Teaching assistant and Demonstrator for Cell Biology & Botany 2017-2019
- GADRA, Mobile Science Lab teaching and mentoring at rural high schools 2017-2018

# ACADEMIC QUALIFICATIONS

- M.Sc. Botany Rhodes University 2021
- B.Sc. Hons. Biotechnology with Full Academic colours Rhodes University 2018
- B.Sc. Botany and Microbiology with Half Academic colours Rhodes University 2017

#### Courses

- Biological Weeds Short Course on Invasion Biology Centre for Biological Control 2018
- First Aid Level 2 Riverport Training Academy

# CONSULTING EXPERIENCE

#### **Environmental Impact Assessment**

Performing a wide range of tasks that are related to EIA and BAs such as QGIS mapping and sourcing background information data (e.g. climate data) needed in the various assessments. Assisting in the compilation of Scoping Reports, Background Information Documents, Environmental Management Programme reports and Public Participation Processes.

- Assistance during Basic Assessment Report for proposed house development at Bonnie Doon, East London, Buffalo City Municipality.
- Currently assisting with several Basic Assessment reports. These include: Bonnie Doon
  Housing development (attended site visit, photos, assisted GIS mapping, project
  descriptions, sourcing data etc). SKG Beacon Bay Crossing (project still underway creating GIS maps, attending site visits, project description etc), Bushmans River
  Desalination Facility (creating GIS maps, project description etc).
- Newcastle Wind Energy Farm EIA: assisting with draft Scoping Reports, Background Information Documents, PPP Tasks.
- Latrodex Wind Energy Facility (WEF) PPP tasks: I&AP emails, phoning, smsing, comment response trail as well as advert placement in Daily Despatch, assisting with the PPP documents for EA and submitting the EA at the local DEDEAT offices.
- Latrodex WEF EMPr work: assisting with summary tables, rating tables, sensitivity tables, assisting with EMPr and generic OHL EMPr documents, compiling photo layouts of site.
- Estuary Mouth Management and Maintenance Plan (Qinira Estuary): assisting with MMMP draft report and sourcing wind data.
- Kenmare Sub-saharan Africa mining project assisting with Public Participation by creating posters and risk matrices/diagrams for signage in 13 remote villages

#### Coastal & Environmental Services



- Victoria West WEF, Soyuz WEF, Coleskop WEF projects Public Participation by placing signage throughout site visits in the Northern Cape
- Cambridge West Search and Rescue for SCC and Protected plant species, report compilation, permit applications.
- Other tasks include assisting with eWUULA online application (Luthuli Ranches), assisting with formatting of draft Risk Matrices for Phezukomoya and San Kraal WEF.

#### **Environmental auditing and compliance**

Job shadowing during inspection of implemented Environmental Management Plan at Wild Coast Abalone Farm for Imithi Services.

ECO auditing and report compilation for SKG Amalinda Downs Phase 3 Housing Development

#### Published literature

Wansell, S., Coetzee, J. A., & Geerts, S. 2022. Where are the seeds? Lack of floral morphs prevent seed production by the tristylous *Pontederia cordata* in South Africa. *Ecology* and *Evolution*. Ecology and Evolution.

#### Conference Proceedings

- Wansell, S. & Coetzee, J. 2018. Invasion ecology of *Pontederia cordata* L. in South Africa. 45th Annual Research Symposium on the Management of Biological Invasions. Thohoyandou, 3-6 July 2018.
- Wansell, S., Geerts, S. & Coetzee, J.A. 2021. The invasion biology of *Pontederia cordata* L. (Pontederiaceae) in South Africa. National Symposium on Biological Invasions – virtual symposium. 5–7 May 2021. Presentation Award.

#### CERTIFICATION

I, the undersigned, certify that to the best of my knowledge and belief, this CV correctly describes me, my qualifications, and my experience. I understand that any wilful misstatement described herein may lead to my disqualification or dismissal, if engaged.

SAGE NORA-LEE WANSELL

Date: 1 September 2022

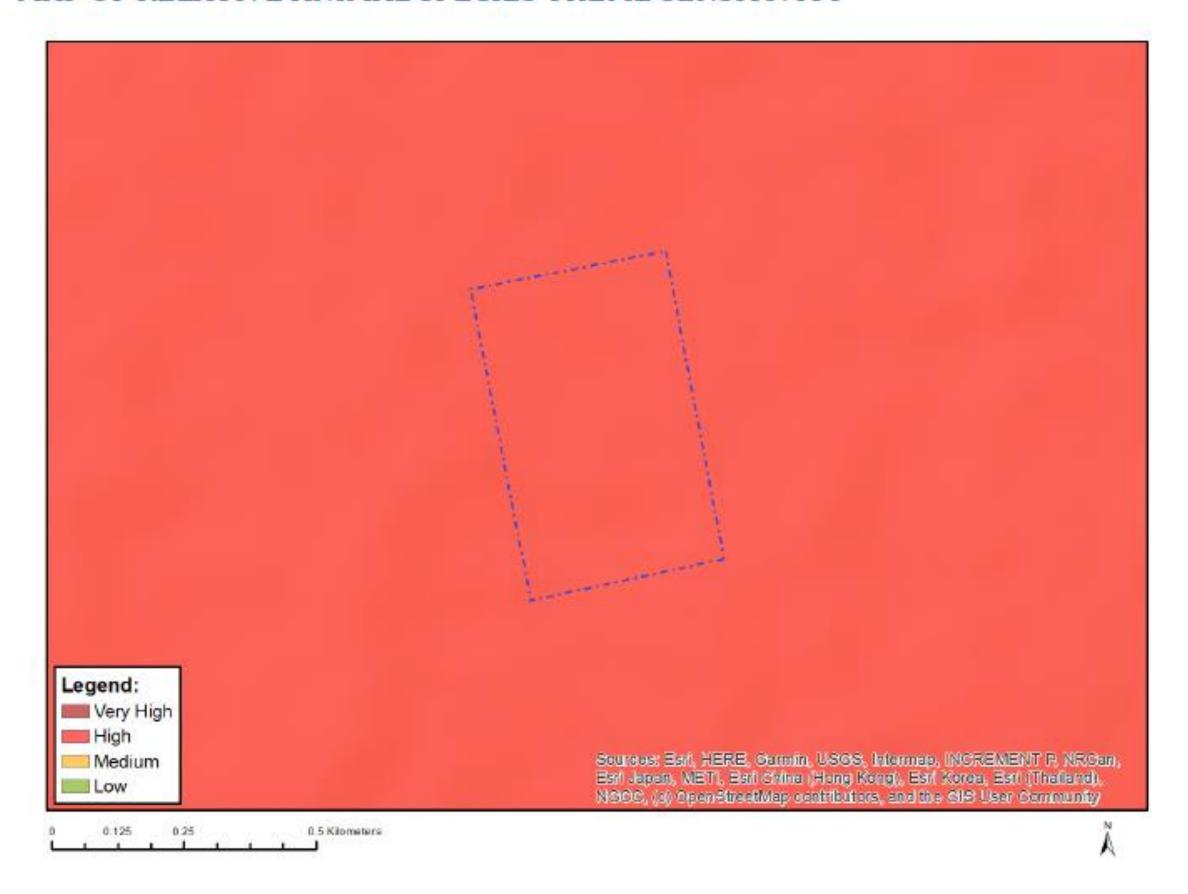
#### SOUTRIVIER SOUTH WIND ENERGY FACILITY (WEF) 400/33kV COLLECTOR SUBSTATION, UBUNTU LOCAL MUNICIPALITY, NORTHERN CAPE PROVINCE

Тнеме	VERY HIGH SENSITIVITY	HIGH SENSITIVITY	MEDIUM SENSITIVITY	Low Sensitivity	Sensitivity Features
AGRICULTURE THEME			Х		Medium: Land capability;06. Low-Moderate/07. Low-Moderate/08. Moderate Low: Land capability;01. Very low/02. Very low/03. Low-Very low/04. Low-Very low/05. Low
ANIMAL SPECIES THEME		Х			High: Aves-Neotis ludwigii Medium: Mammalia-Bunolagus monticularis Medium: Reptilia-Chersobius boulengeri
AQUATIC BIODIVERSITY THEME	Х				Very High: Wetlands and Estuaries  Low: Low sensitivity
ARCHAEOLOGICAL AND CULTURAL HERITAGE THEME				Х	Low: Low sensitivity
CIVIL AVIATION THEME			Х		Medium: Between 8 and 15 km of other civil aviation aerodrome
DEFENCE THEME				Х	Low: Low sensitivity
PALAEONTOLOGY THEME	Х				Very High: Features with a Very High palaeontological sensitivity
PLANT SPECIES THEME				х	Low: Low sensitivity
TERRESTRIAL BIODIVERSITY THEME	Х				Very high: Critical biodiversity area 2

### MAP OF RELATIVE AGRICULTURE THEME SENSITIVITY



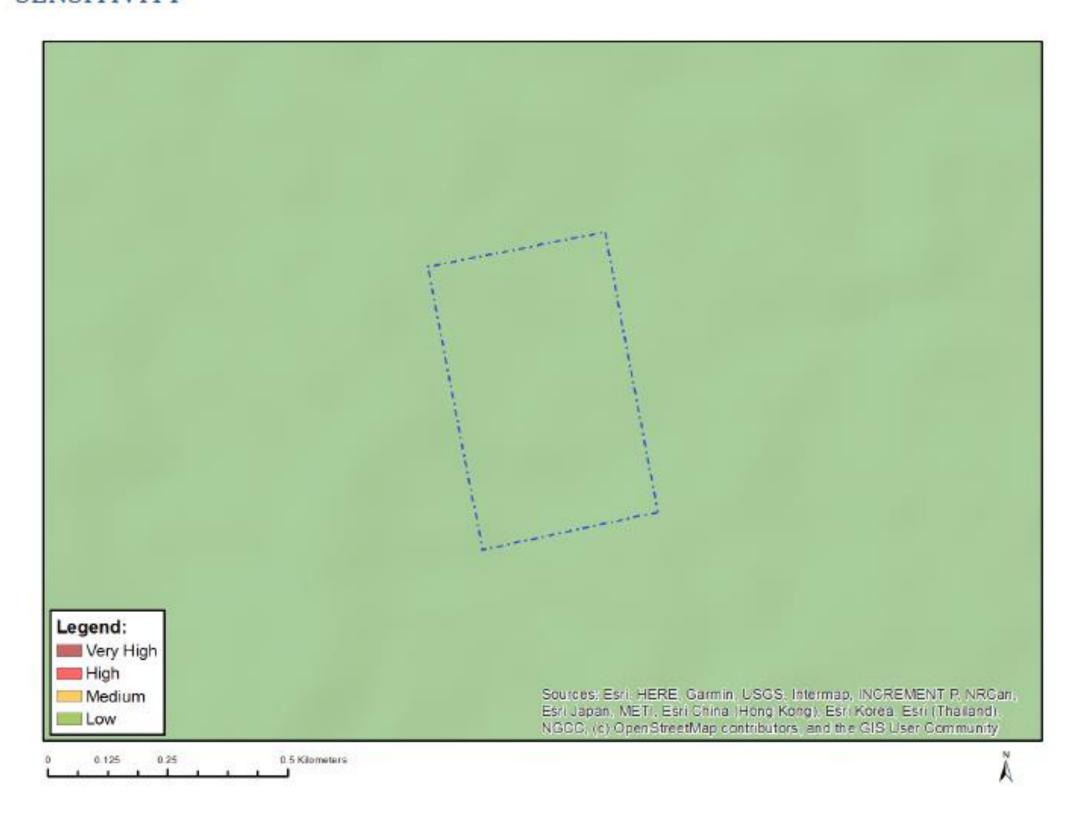
#### MAP OF RELATIVE ANIMAL SPECIES THEME SENSITIVITY



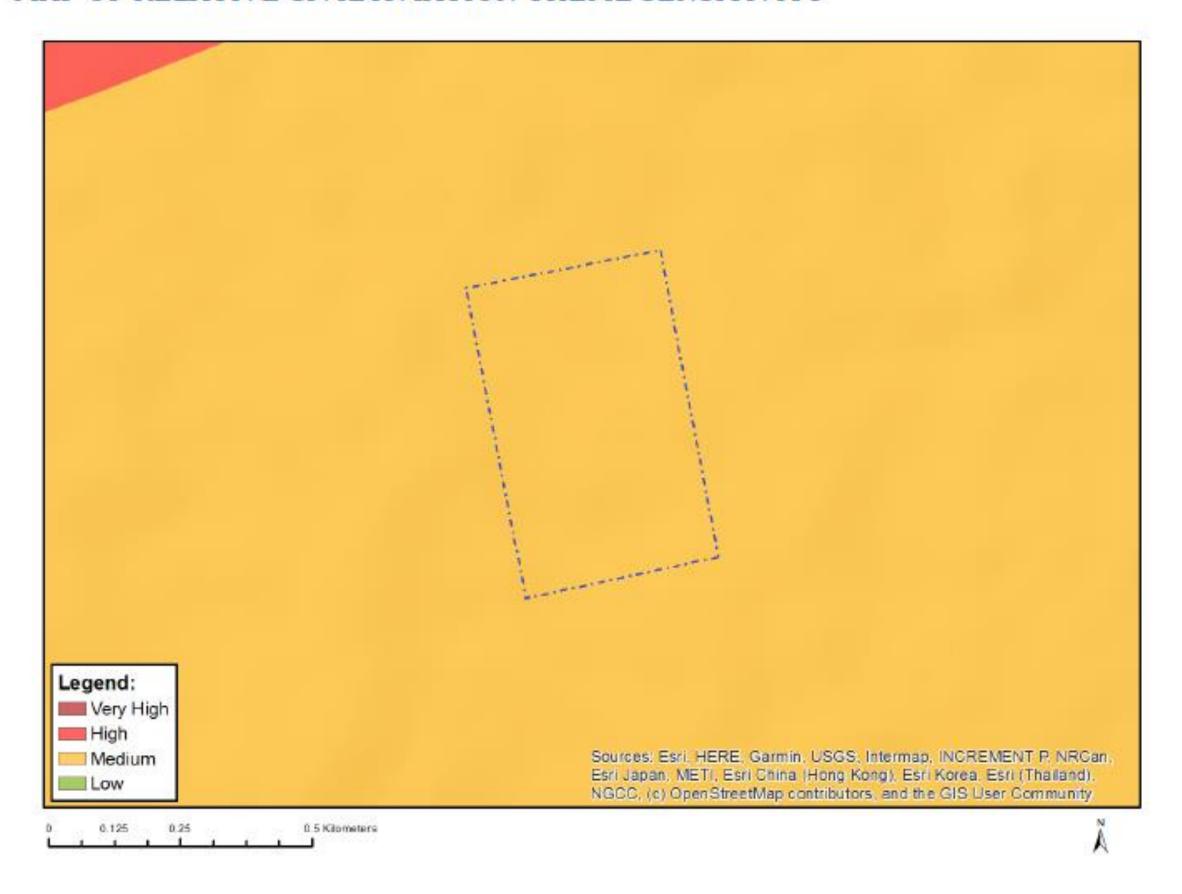
## MAP OF RELATIVE AQUATIC BIODIVERSITY THEME SENSITIVITY



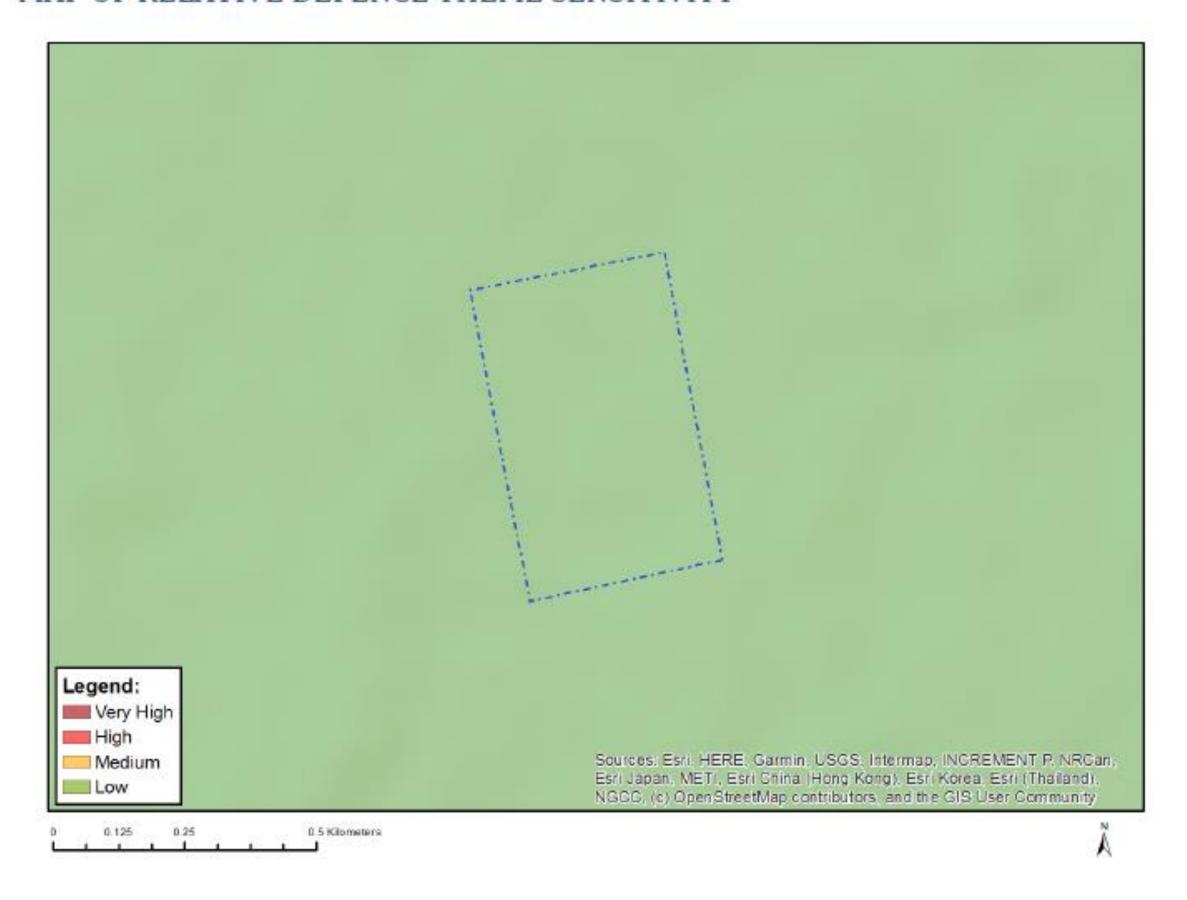
# MAP OF RELATIVE ARCHAEOLOGICAL AND CULTURAL HERITAGE THEME SENSITIVITY



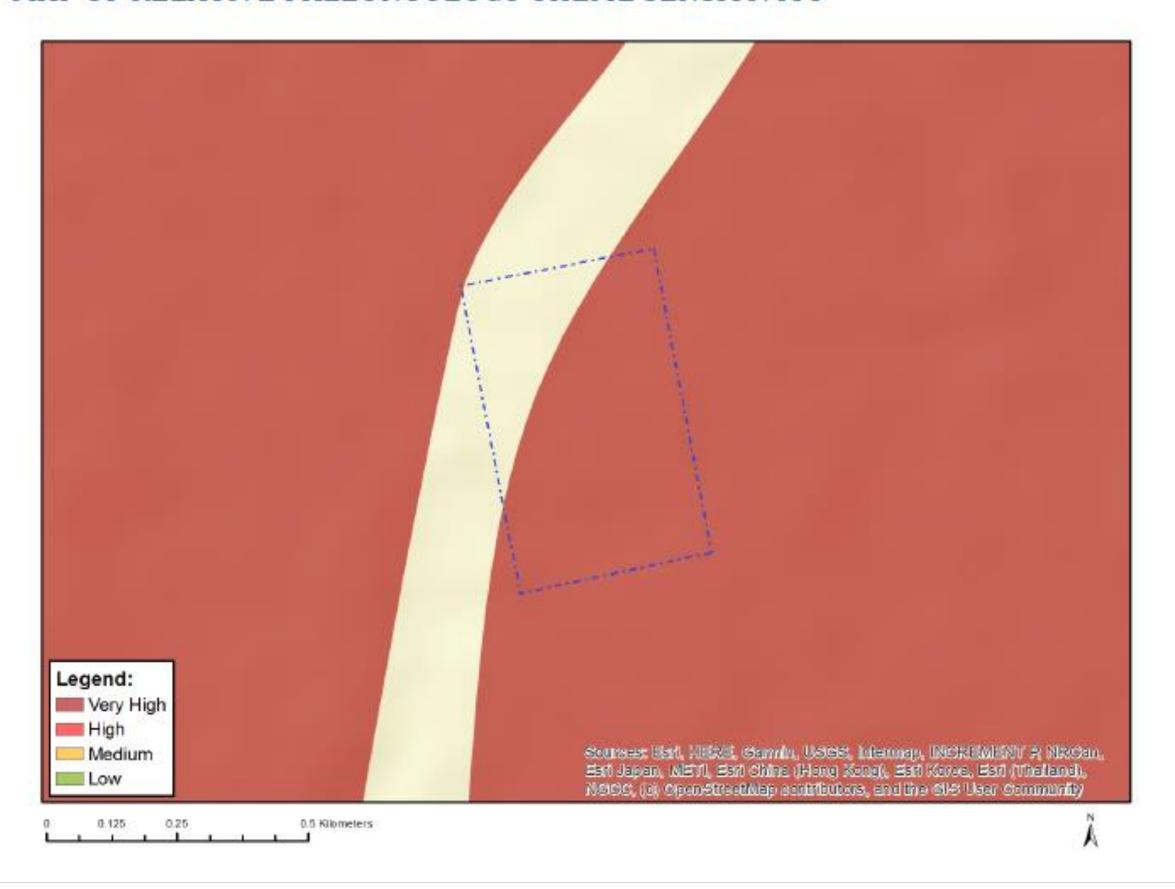
#### MAP OF RELATIVE CIVIL AVIATION THEME SENSITIVITY



#### MAP OF RELATIVE DEFENCE THEME SENSITIVITY




### MAP OF RELATIVE PALEONTOLOGY THEME SENSITIVITY



### MAP OF RELATIVE PLANT SPECIES THEME SENSITIVITY



### MAP OF RELATIVE TERRESTRIAL BIODIVERSITY THEME SENSITIVITY




#### SOUTRIVIER SOUTH WIND ENERGY FACILITY (WEF) 132/33kV IPP SUBSTATION COMPOUND, UBUNTU LOCAL MUNICIPALITY, NORTHERN CAPE PROVINCE

Тнеме	VERY HIGH SENSITIVITY	HIGH SENSITIVITY	MEDIUM SENSITIVITY	Low Sensitivity	Sensitivity Features
AGRICULTURE THEME				Х	Low: Land capability;01. Very low/02. Very low/03. Low-Very low/04. Low-Very low/05. Low
ANIMAL SPECIES THEME			X		Medium: Aves- <i>Neotis ludwigii</i> Medium: Mammalia- <i>Bunolagus monticularis</i> Medium: Reptilia- <i>Chersobius boulengeri</i>
AQUATIC BIODIVERSITY THEME				Х	Low: Low sensitivity
ARCHAEOLOGICAL AND CULTURAL HERITAGE THEME				Х	Low: Low sensitivity
CIVIL AVIATION THEME				Х	Low: Low sensitivity
DEFENCE THEME				Х	Low: Low sensitivity
PALAEONTOLOGY THEME	Х				Very High: Features with a Very High palaeontological sensitivity
PLANT SPECIES THEME				Х	Low: Low sensitivity
TERRESTRIAL BIODIVERSITY THEME	х				Very high: Critical biodiversity area 2

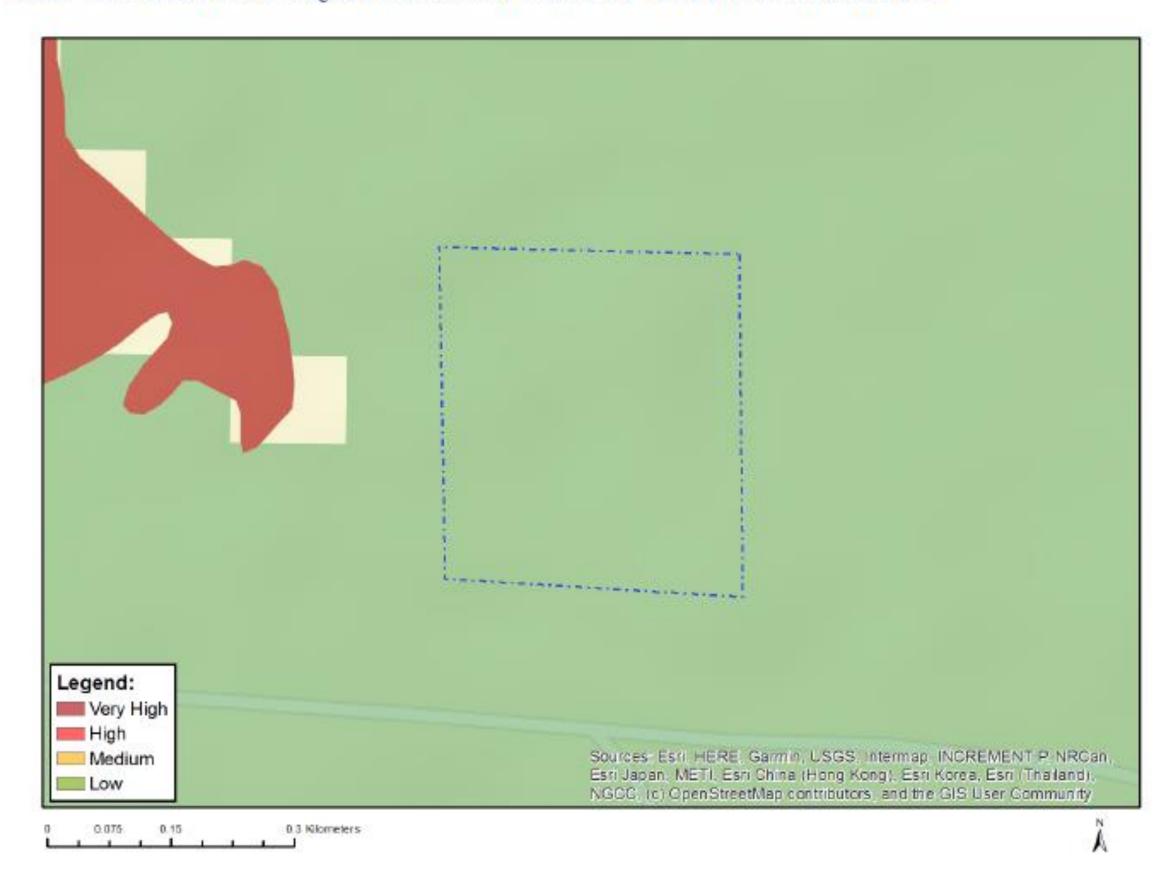
#### MAP OF RELATIVE AGRICULTURE THEME SENSITIVITY



## MAP OF RELATIVE ANIMAL SPECIES THEME SENSITIVITY



## MAP OF RELATIVE AQUATIC BIODIVERSITY THEME SENSITIVITY



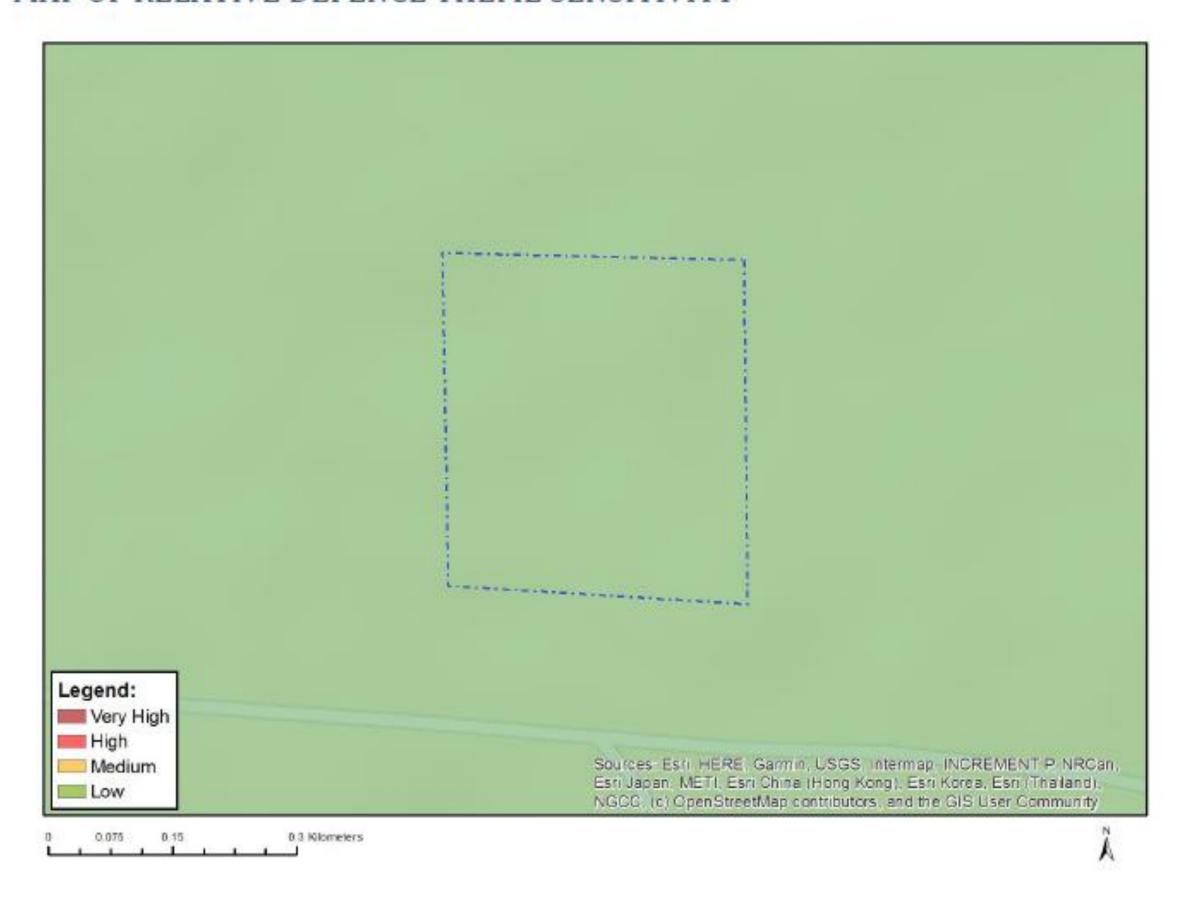
# MAP OF RELATIVE ARCHAEOLOGICAL AND CULTURAL HERITAGE THEME SENSITIVITY




## MAP OF RELATIVE CIVIL AVIATION THEME SENSITIVITY



### MAP OF RELATIVE DEFENCE THEME SENSITIVITY



### MAP OF RELATIVE PALEONTOLOGY THEME SENSITIVITY



### MAP OF RELATIVE PLANT SPECIES THEME SENSITIVITY



#### MAP OF RELATIVE TERRESTRIAL BIODIVERSITY THEME SENSITIVITY

